

Bundesministerium für Verkehr, Innovation und Technologie

NACHHALTIGwirtschaften



National Smart Grids R&D Initiatives in Europe

Results of the 1st Smart Grids ERA-Net Workshop on 30th March, 2010

M. Hübner, N. Prüggler

Berichte aus Energie- und Umweltforschung



Imprint:

Owner and Publisher: Austrian Federal Ministry for Transport, Innovation and Technology Radetzkystraße 2, A-1030 Vienna, Austria

Responsibility and Coordination: Division for Energy and Environmental Technologies Head: Michael Paula

This publication is available on http://www.nachhaltigwirtschaften.at



Funded by the European Commission

National Pictures & European Dynamics of Smart Grids

Results of the 1st Smart Grids ERA-Net Workshop

March 30th 2010, Amsterdam

Conducted within WP 4 - Joint Activities by Austrian Federal Ministry for Transport, Innovation and Technology Michael Hübner

> University of Applied Sciences Technikum Wien Natalie Prüggler

> > Kindly hosted by NL Agency Otto Bernsen

Fotos by Dr. Piotr Swiatek





Agentschap NL Ministerie van Economische Zaken

Workshop Participants



Name		Organisation
Mats	ANDERSSON	Nordic Energy Research
Rainer	BACHER	Bacher Energie
Otto	BERNSEN	NL Agency
Stéphane	BISCAGLIA	ADEME
Oihana	BLANCO	Innosbasque
Henrik	DAM	European Commission Research Directorate General
Ruud	de BRUIJNE	NL Agency
Erika	GLASENČNIK	Ministry of Higher Education, Science and Technology
Michael	HÜBNER	Austrian Federal Ministry for Transport, Innovation and Technology
Aare	IGNAT	Estonian Science Fondation
Jeanette	MØLLER JØRGENSEN	Energinet.dk
Michael	MOSER	Bundesamt für Energie, BFE, Sektion Energieforschung
Frank	NILSEN	The Research Council of Norway
Oivier	ONKIEHONG	NL Agency
Natalie	PRÜGGLER	University of Applied Sciences Technikum Wien
Gaelle	REBEC	ADEME
Pau	REY	Zabala
Gunta	ŠLIHTA	Latvia Academy of Sciences, Institute of Physical Energetics
Ivan	SMON	Ministry of the Economy, Directorate For Energy
Piotr	SWIATEK	Project Management Agency Juelich
Statis	TSELEPIS	Center for Renewable Energy Resources, CRES
Guy	VEKEMANS	VITO
Peter	VERBOVEN	Flemish Smart Grid platform
Anh	VU	ERDF Network Division, The European Electricity Grid Initiative

Introduction



Europe has set itself ambitious 2020 targets and a comprehensive policy-framework to develop a low-carbon economy, which aims for an 80% cut in greenhouse gas emissions by 2050. This will not be reached without technology innovations which can only be enabled by research & development for a more secure and reliable energy supply system. The **European Strategic Energy Technology Plan** is one of the European Commission's major responses to these challenges, trying to bundle the forces on the European and national level.

The underlying goal of Smart Grids ERA-Net is to foster and enable European R&D and demonstration in the field of Smart Grids on the basis of the increasing **cooperation of the national research programmes in Europe** and so to position the European Smart Grids know-how as optimally as possible within this world-wide competitive business.

The "European Walk to Smart Grids Excellence" – WORKSHOP SERIES, organised within the framework of Work Package 4 of the Smart Grids ERA-Net project (www.eranet-smartgrids.eu) and primarily targeted at the programme managers, aims at:

- Creating a durable European communication platform for programme managers,
- Encouraging international collaboration and co-operation between them, and so
- Fostering European R&D in the field of Smart Grids.

Within the framework of the 1st Smart Grid ERA-Net Workshop the European dynamics and various national pictures of Smart Grids were presented. Furthermore, valuable results of an in-depth discussion about how the future options and possibilities of co-operation in the field of Smart Grids among the national research Programmes and with European Initiatives are derived.

Workshop Agenda

1. European Dynamics of Smart Grids

- Status and Outlook of the SET-Plan, possibilities for contributions and the European Smart Grids Task Force
- Henrik Dam, European Commission DG RTD
- The European Electricity Grid Initiative & its dissemination
- Anh Vu ERDF Distribution France, The European Electricity Grid Initiative
- Plenary Discussions

2. National Research Strategies of Smart Grids

- **Overview on National R&D Programmes, WP2 Information Exchange** Oihana Blanco, Innobasque, Basque Country
- Overview of complementarities, gaps and strategic opportunities for National and Regional Programmes, WP3 – Strategic Activities
 Rainer Bacher, Bacher Energie, Switzerland
- The Joint Energy Research Programme in Norway & the Nordic Countries Frank Nilsen, Research Council of Norway
- *Mission, Strategy and Approach of the Flemish Smart Grid Platform* Guy Vekemans, VITO, Belgium
- Smart Grid Pioneer Regions in Austria & Research Cooperation Smart Grids D-A-CH
 Michael Hübner, Federal Ministry of Transport, Innovation & Technology, Austria
- Concept for Controlling the Power System 2025 Jeanette Møller Jørgensen, Energinet.dk, Denmark
- Smart Grids in France: The French Road Map & the R&D Demonstrator Fund Stéphane Biscaglia, ADEME, France

3. Smart Grid Country Pictures & Conclusions for Concrete ERA-Net Activities

Group Works & Plenary Discussions

- Mind-map for Group Discussion, WP4 Joint Activities Natalie Prüggler, UAS Technikum Wien, Austria
- Post-IT: A Thought Experiment, WP4 Joint Activities Natalie Prüggler, UAS Technikum Wien, Austria

List of Contents

1.	European Dynamics of Smart Grids	8
	Status and outlook of the SET-Plan, possibilities for contributions and the European Smart Grids Task Force	8
	DISCUSSION	24
	The European Electricity Grid Initiative & its dissemination	26
	DISCUSSION	40
2.	National Research Strategies of Smart Grids	42
	PRESENTATIONS	42
	Overview on national R&D programmes, WP2 – Information Exchange	42
	Overview of complementarities, gaps and strategic opportunities for national and regional programmes, WP3 – Strategic Activities	48
	The Joint Energy Research Programme in Norway & the Nordic countries	. 56
	Mission, strategy and approach of the Flemish Smart Grid Platform	72
	Smart Grid pioneer regions in Austria & research cooperation Smart Grids D-A-CH	82
	Concept for controlling the power system 2025	94
	Smart Grids in France: The French Road Map & the R&D Demonstrator Fund.	.106
3.		116
	PRESENTATIONS	.116
	Mind-map for group discussion, WP4 – Joint Activities	.116
	Post-IT: A thought experiment, WP4 – Joint Activities	.124
	GROUP AND PLENARY DISCUSSIONS	



1. European Dynamics of Smart Grids

PRESENTATION

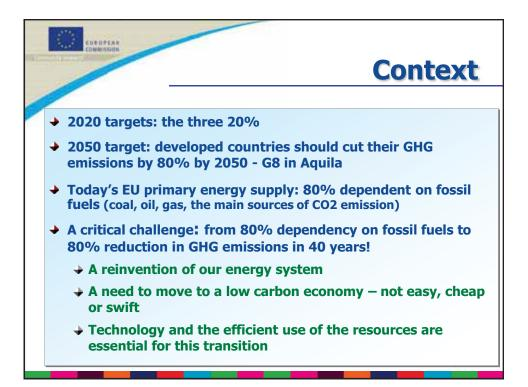
Status and outlook of the SET-Plan, possibilities for contributions and the European Smart Grids Task Force

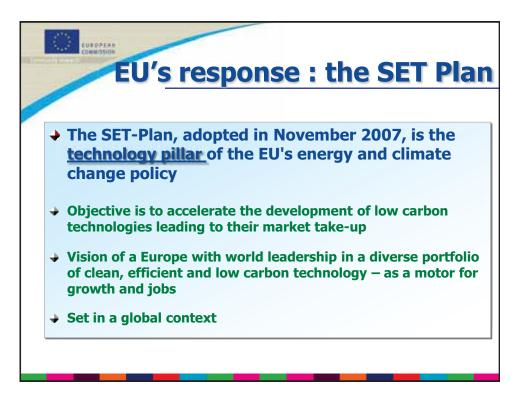
Henrik Dam, European Commission DG RTD


















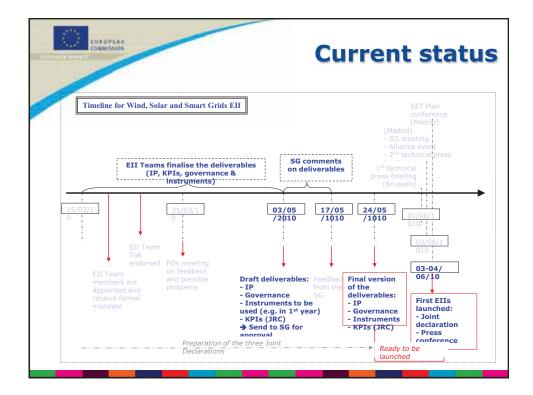


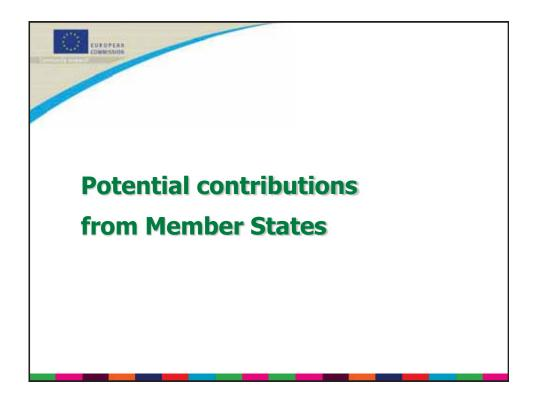






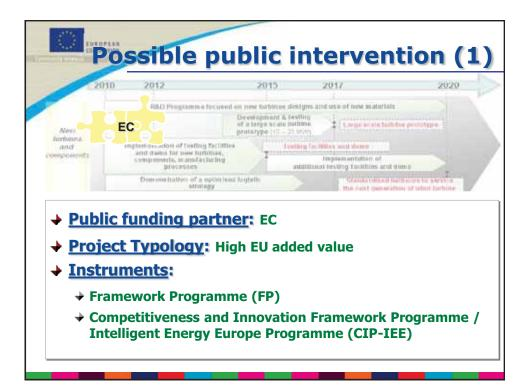


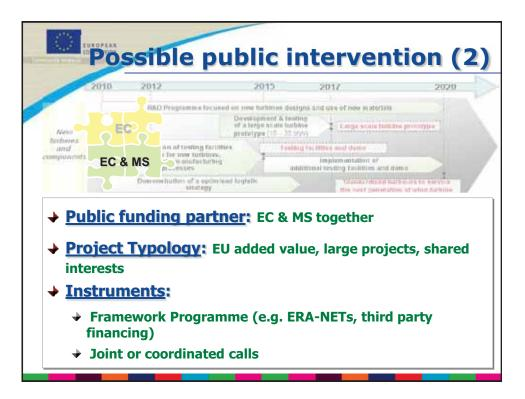


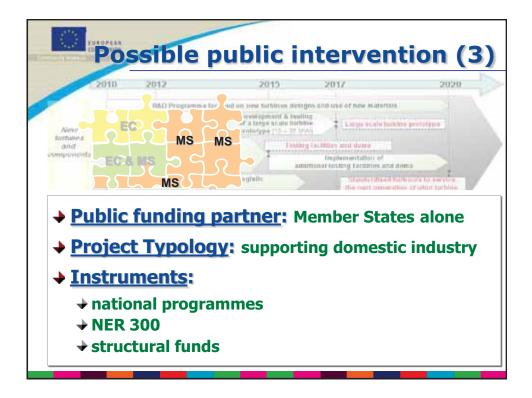


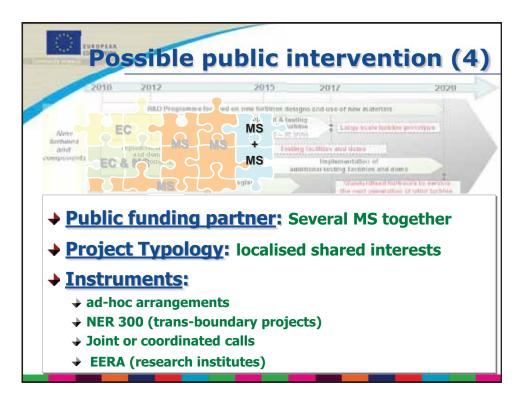


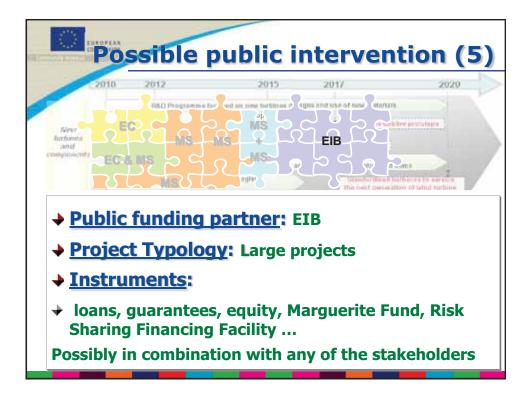
C	Common EU Roadma and	
	Implementation Pla	n
Public funding partners	Project typology	Instruments
EC	High EU added value	FP, CIP-IEE
EC and MS	Large projects, EU added value, shared interests	FP (ERA-NET+), coordinated calls, Ar 185
MS and MS	Localised shared interests	NER300, ad-hoc arrangements, EER etc
MS	Supporting domestic industry	national programme NER300, structural funds
EIB	Large projects	EIB loans, RSFF, guarantees, equity

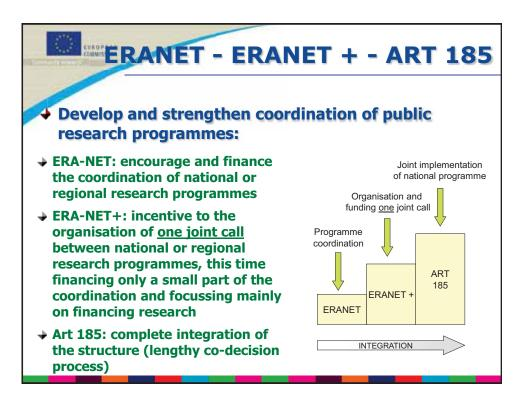


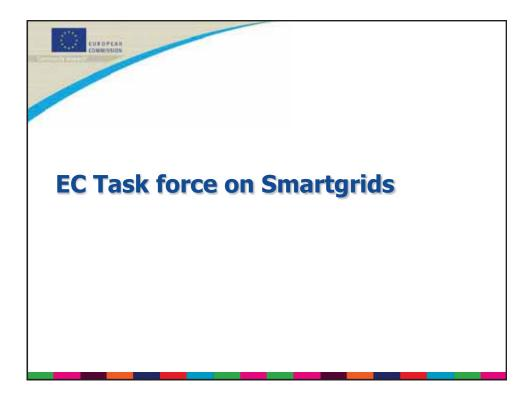


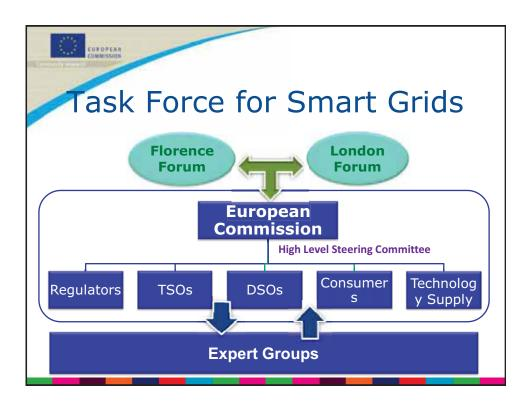




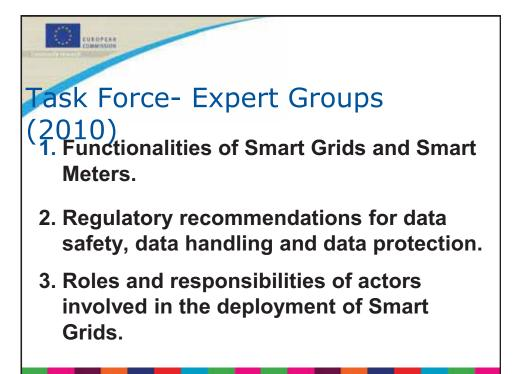






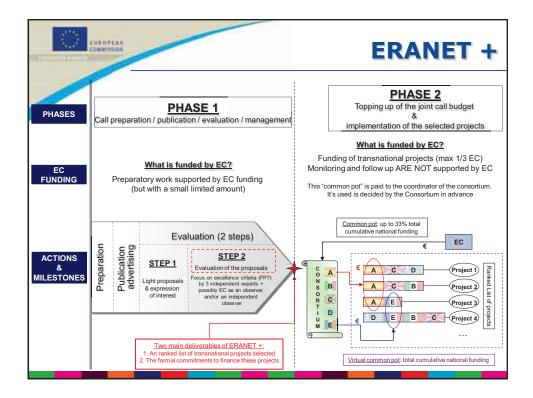












DISCUSSION

The main focus of the discussion was about potential contributions from Member States to the Strategic Energy Technology (SET) Plan and the European Industrial Initiative (EII) as well as to its sub-division European Electricity Grid Initiative (EEGI). Furthermore, it was discussed which legal and financial instruments for encouraging contribution are available. The main question arose about where financial contributions for the implementation of the SET Plan could come from and which financial mechanism from the patchwork of national and European mechanisms is available.

It was highlighted that some projects of the current Framework Programs (FP) are already contributing to the EII goals and the Member States (MS) should continue fulfilling current national roadmaps for reaching 2020 objectives by using existing instruments, FP7 projects and budgets.

On the other hand the MS should actively participate in founding initiatives like the EII and communicating what they expect from it. The MS declaration of special interest in particular fields of smart grids, as e.g. contributions to functional demonstrators in the EII on electric vehicles, would be optimal. One possible argument for a Member State's strategic interest is an already running or intended national program which can be combined with EII goals.

Additional discussed topics were the way to implement smart grids in society and the fact that households and small companies still do not know what a smart grid is. The issues that ways have to be found to connect these groups and find opportunities for pricing incentives within the regulated environments were seen as essential.



PRESENTATION

The European Electricity Grid Initiative & its dissemination

Anh VU – ERDF Distribution France, The European Electricity Grid Initiative

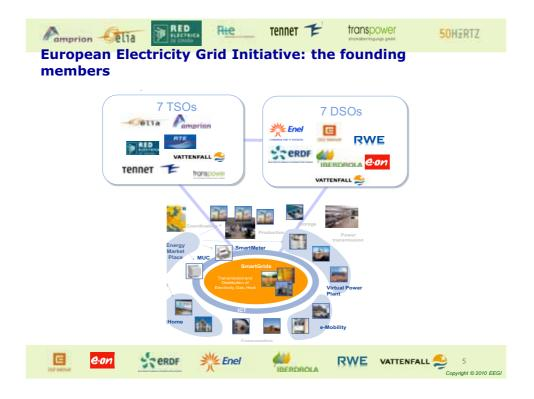




The European Electricity Grid Initiative













	R <u>te</u> tennet	transpower stromébertrogungs gmbh	50HERTZ
--	--------------------	--------------------------------------	---------

TSOs innovation clusters

Cluster	Levers	Scope of the innovation cluster
1	Pan-European Grid architecture	Novel approaches to develop a pan- European grid
2	Power technologies	Affordable technologies to make the transmission system more clever and flexible
3	Network management and control	Critical building blocks to operate the interconnected transmission system in real- time with high reliability levels
4	Market rules	Market simulation techniques to develop a single European electricity market



Pampric	-0	elia	RED	Rte	тепп	et 🗲	trans			501	ERTZ
The	e TSC) impl	emen	tation	plan						
					YEAR						
Project	2010	2011	2012	2013	2014	2015	2016	2017	2018	2019	2020
1		A tool b	ox for new n	etwork architec	ture asses	sment					
2	REAL	ISEGRID		nalyze the pan E rk expansion op							
3	Demonstrations of Power technologies for more network flexibility										
4	Demonstrations of Power technologies for new architectures										
5	SAF	EWIND, WI IS-POWER		Demo	Demonstrations of renewable integration (ct'd)						
6		PEGASE Tools for a Pan European network observability									
7		Tools for c	oordinated	perations with stability margin evaluation							
8				Improved to	Improved training tools for improved coordination						
9			Tools	for Pan Europe	an network	reliability a	ssessment				
10				Tools for pa	an Europea	n balancing	markets				
11				Adv	anced too	s for conge	stion manag	jement			
12		ΟΡΤΙΜΑΤ		Tools for renewable market integration							
13				Tools t	o study m	arketintegr	ation of activ	/e demar	nd		
14		Inne	ovative appro	paches to impro	ove the pub	lic accepta	nce of overh	ead lines			
Costs €m		38	72	80		90		45	25		
	eon	57	erdf	ME Enel	4	RDROLA	RWE	VATT	ENFALL	, 🥮	11 /right © 2010



Outline

- Electricity Networks in the 21-st century
- The European Electricity Grids Initiative
- Smart Grids Model
- TSOs Demonstration and Research Projects
- DSOs Demonstration and Research Projects
- Joint TSO/DSO activities
- Integration with the other European Industrial Initiatives
- Budget and funding
- Conclusions and next steps

eon sterof the Enel	IBERDROLA	RWE		12 Copyright © 2010 EEG
---------------------	-----------	-----	--	----------------------------

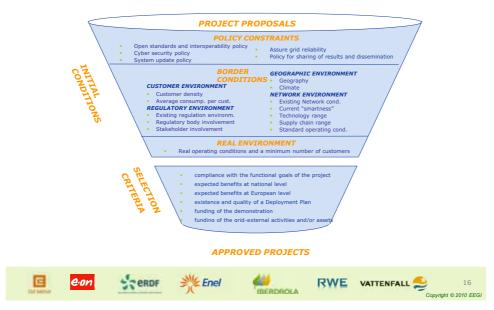
Pampr	Ion Selia RED REC	transpower 50H2RTZ
DS	Os Functional Demonstr	ration Projects
	DSOs SMART GRIDS MODEL	Functional demonstrators
	Level 5: Smart Customers Customers aware and actively participating	1. Active Demand Response 2. Energy Efficiency from integration with Smart Homes
RIDS level	Level 4: Smart Energy Management Management of end-use energy efficiency, aggregation, retail	Metering infrastructure Smart metering data processing
SMART GRIDS Functional level	Level 3: Smart Integration Renewable energy, DG, electric vehicles, electricity storage and aggregation	 5. DSO integration of small DER 6. System integration of medium DER 7. Integration of storage in network mgt 8. Infrastructure to host EV/PHEV
S "	Level 2: Smart Distribution network	9. Monitoring and control of LV network
	More automated MV distribution networks with self healing capabilities. Monitored and controlled LV networks ICT supported processes	 Automation and control of MV network Methods and system support Integrated communication solutions
G	e.on strengt strengt	



		Functional demonstrators											
Benefits	Potential KPIs	1	2	3	4	5	6	7	8	9	10	11	12
1. Increased sustainability	Quantified reduction in CO2 emission												
2. Adequate distribution	Hosting capacity of DER												
capacity	Reduction in DER cut-off due to congestion												
3. Uniform grid connection	Reduction in time to connect new user												
and access	Uniform grid connection rules												
	Reduction peak demand ratio												
4. Higher security and	Increased share of renewables												
quality of supply	Reduction in interruptions per customer												
	Increased voltage quality performance												
	Reduction in network losses												
5. Enhanced efficiency and better service in electricity	Increased Demand side participation												
supply and grid operation	Increased availability of network components												
	Actual availability of network capacity												



Project selection process





Pamprion Gelia	RED	Rie Ter	пет 🗲	transpower stromübertrogungs gmbh	50HERTZ

The TSO/DSO implementation plan

Project Number	Title	Proposed activity leader	Why?
1	Increased observability of the electric system for network management and control		DSO critical to implement wide scale MV and LV observability (TSO keep their system responsibility)
2	The integration of demand side management in TSO operations	TSO	Specifications coming from TSOs for a successful contribution of active demand to system operations (DSO involved in the final implementation)
3	Distributed System services coming from DSOs	DSO	DSO will become responsible to provide such services
4	Improved defense and restoration plans	TSO	Legally responsible of system security
5	Joint task force on IT system protocols and standards	DSO	The constraints are on the quality and quantity of "real time" consumption data

	8 t © 2010 EEGI
--	--------------------





Pampri	Ion Selia DE REC Tenner F transpower 50H2RTZ
Out	tline
	 Electricity Networks in the 21-st century
	The European Electricity Grids Initiative
	Smart Grids Model
	TSOs Demonstration and Research Projects
	DSOs Demonstration and Research Projects
	Joint TSO/DSO activities
	Integration with the other European Industrial Initiatives
	 Budget and funding
	 Conclusions and next steps
E Called	eon sterr

Amprion Solita REC Tenner F transpower 50HERTZ
--

EEGI Program budget and funding

Program cost estimation is around € 2 bn in 9 years (2010 - 2018)

Programme	Duration	Research costs (€M)	Demonstr ation costs (€M)	Total costs (€M)
Joint TSO/DSO	5 years starting 2010	90	140	230
TSO	9 years starting 2010	250	260	510
DSO	5 years starting 2010	240	960	1200
	Total	580	1360	1940

 The results are beneficial for the whole European energy value chain, requiring a comprehensive funding that must involve EC, the Member States, the regulators and industry.

E.	e on	erdf	tenel	IBERDROLA	RWE	VATTENFALL		22 ht © 2010 EEGI
----	-----------------	------	-------	-----------	-----	------------	--	----------------------

Pamprion -	lia PRED	Rte	tennet 🗲	transpower stromübertragungs gmbh	50HERTZ
Retailers aPower tech	and manufactor and aggregator anology manufactor s with present a	urers involved rs needed to v facturers and	in solar and win alidate new bus ICT industry	nd generation siness models	
	r dination must			lar, Wind, Smart	Buildings,
e.on	RDF	met Enel	IBERDROLA	RWE VATTEN	IFALL 😂 23 Copyright © 2010 EEGI
Pamprion -	lia PRED	Rte	tennet 🗲	transpower stramübertragungs gmbh	50H2RTZ
The expec	ted benef	its from t	he EEGI p	proposed p	rogram

- 1. Decarbonizing electricity production at affordable costs
- **2. Reducing** the future **investment and operational costs** of the EU electricity grids
- 3. Facilitating **peak consumption** management
- 4. Consuming electricity **more efficiently** through the active involvement of smarter electricity **prosumers**
- 5. Paving the way to the advent of **electric vehicles**
- 6. Bringing industrial benefits to **European manufacturers** by:
 - Mitigating engineering and business deployment risks
 - Converging towards European technology standards
 - Validating the technology scalability and replication rules

eon	SCERDF	ME Enel	IBERDROLA	RWE	VATTENFALL 😂 24 Copyright © 2010 EEC

Pamprion -Ella	RED BELET	Rie	tennet 🗲	transpower stromübertragungs ambh	50HERTZ

Conclusions

- The European Industrial Initiative on Electricity Grids is **ready to be launched in June 2010** based on the EEGI proposal.
- Guidelines for financing the program have been developed and budgets should be dedicated to start the first projects at the beginning of 2011
- **The coordination process** with other initiatives and stakeholders will continue in order to guarantee coherence and avoid overlaps.
- R&D institutions are important contributors both directly involved in the projects and to give input on new technologies and concepts that are ready to be demonstrated.

e on	RDF	₩ Enel	IBERDROLA	RWE	VATTENFALL S 25 Copyright © 2010 EEGI

DISCUSSION

Within this plenary discussion on the one hand it was discussed how the European Electricity Grid Initiative (EEGI) is going to bring together the approximately 5000 Distribution System Operators (DSOs). As major incentives for DSOs' active participation were mentioned the need for a global balance of the system and not the development towards single technologies dedicated to a local system. With this respect, the exchange among the system operators is seen as very useful and as an opportunity to switch visions in mind, share them with others and use them to improve the systems.

The question if and how other stakeholders are included into the EEGI's discussion process was answered by stating that all stakeholders' opinion is essential to define future needs and are involved in the development of demonstrators for technology testing.

As a major challenge for the mobilisation of funding from Member States (MS) are their specific rules for TSOs (Transmission System Operator) and DSOs within their countries. The EEGI hopes that by getting European Commissions' funding European TSOs and DSOs are further encouraged to increasingly work on an international level together and share experiences to overcome barriers and enable added value all over Europe. Hence, the EEGI constitutes a vehicle for increased collaboration and in addition mobilise more resources to overcome challenges in Europe. Therefore, the Framework Programs (FP) should be aligned as well.



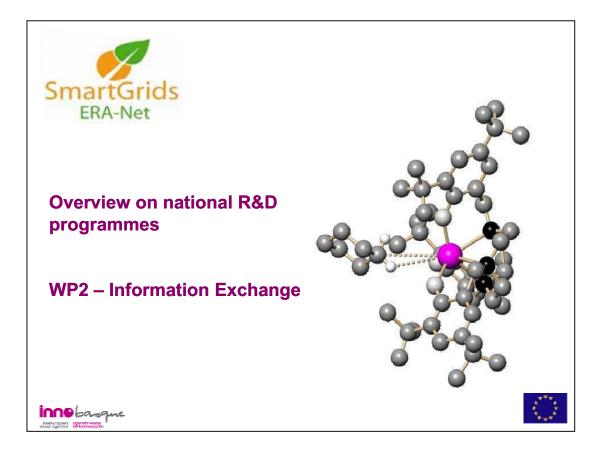
2. National Research Strategies of Smart Grids

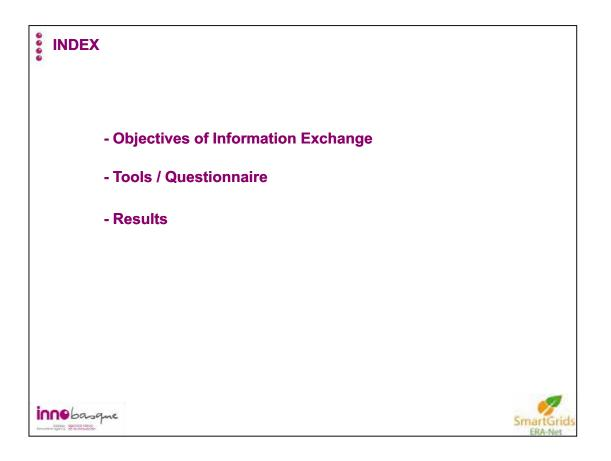
PRESENTATIONS

Overview on national R&D programmes, WP2 – Information Exchange

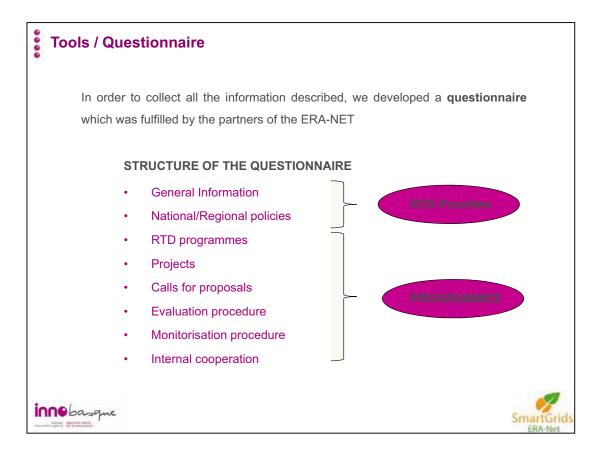
Oihana Blanco, Innobasque, Basque Country



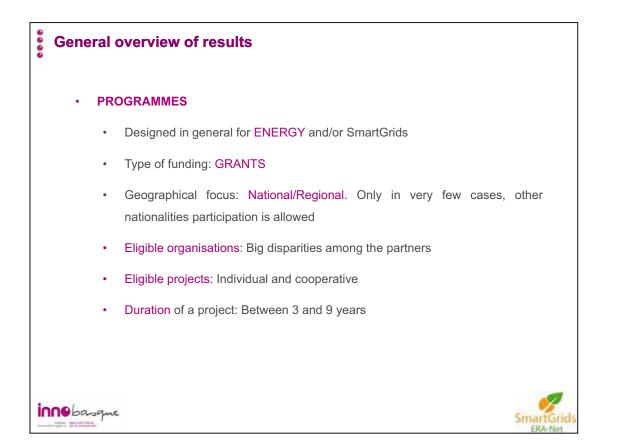








SmartGrids ERA-NET F	nding Programme Information	1																	
	······································	1	RTD																
			gram ype (roject blePr							
Country / Regio	Country / Region Funding Programme		undir	ng		ligib	le Or	ganiz	zatior	าร	Ling	ts			Тур	be of	Proje	ects	
		Grants	Loans	Other	SMEs	Large Enterprises	Research Centres	Universities	Public Institution	Other	Individua	Cooperative	Other	Basic Research	Industrial Research	Technologica Developmen	Technology Transfer	Transnationa Research	Other
Nederlands	EOS Energy Research Subsidy	х			х	x	x	х			х	x		х	х	x	х	х	x
Switzerland	Grids	х			х	х	х	х	х		х	x		х	х	x	х	х	
Austria	Energie 2050	х			х	х	х	х	х		х	х		х	х	х	х	х	
Denmark	Nordicenergy	х					х	х	х			x		х		х			
Denmark	Energinet.DK	х			х	х	х	х	х	х	x	x			х	х		х	х
	Programme 1	x			х	х	х	x	x					х	х	х		х	
France	Programme 2	x			х	х	х	x	x		х	x	х	х	х	х		х	
	Programme 3	x	х		х	х	х	x	x		х	x	х	х	х	х		х	
France	Interdisciplinary Program on Energy				x	x	x	x	x			x		x					
Spain	Plan Nacional I+D+i	х	х		х	х	х	x	х	х		x		х	х	х	х	х	х
Norway	Renergi	х			х	х	х	x		х	х	x		х	х	х	х	х	
Greece	Competitiveness and Entrepreneurship	×			x	x	x	x	x			x		x	х	x			
	IBBT ICON projects	х			х	х	х	х	х			х		х	х				
Belgium	SBO projects	х					х	х				х		х					
Beiglum	Mipvlaanderen	х			х	х	х	х				x		х	х	х	х		
	PRODEM			х	х						х	x					х		
Croacia	MZOS	х					х	x	x	х	х	x		х					
Eslovenia	NRPD	х			х	х	х	x	x		х	x		х	х	х	x	х	
Basque Countr	GAITEK	х			х	х					х	x			х				х
Dasque obuiti	INNOTEK	х			х	х					х	x			х				х
Latvia	State Research Programme 2006-2009	x					х	x			x	x		x	х	x		х	



THANK YOU FOR YOUR ATTENTION

Oihana Blanco oblanco@innobasque.com





Overview of complementarities, gaps and strategic opportunities for national and regional programmes, WP3 – Strategic Activities

Rainer Bacher, Bacher Energie, Switzerland

En Bacher gie





Smart Grids ERA-Net Workshop

Amsterdam, March 30 2010





The goal is to optimize the SmartGrids research activities within Europe

	Work package 1	Work package 2	Work package 3	Work package 4	Work package 5
Goals	• Coordination & dissemi- nation	•Exchange of information	• Strategic activities and best practices	• Implementa- tion of joint activities	•Transnatio- nal research activities
Objectives	• Project mana- gement & ad- ministration	•Making an in- ventory of the EU national & regional RTD projects & programmes (budget, con- ditions, etc.)	 Identification of comple- mentarities gaps strategic opportun. 	•Comparison of EU strength com- pared to other nations (e.g. USA, Japan)	 Plan for national budget allocation Designing a system for transnational calls

En Bacher gie



Situation – work package 3

The overall objective of this work package is to deduct a strategy for stepping up the future cooperation between nat. & regional programmes in EU

Task 3.1	Task 3.2	Task 3.3	Task 3.4	Task 3.5	
•Work package management	• Identifying complemen- taritiess, gaps and strategic opportunities for national and regional SmartGrids programmes	 Identification of inter-Euro- pean Smart- Grids research priorities 	•Development of a prospec- tive frame- work towards joint/ trans- national acti- vities	 Analysis of evaluation, monitoring and dissemi- nation proces- ses 	



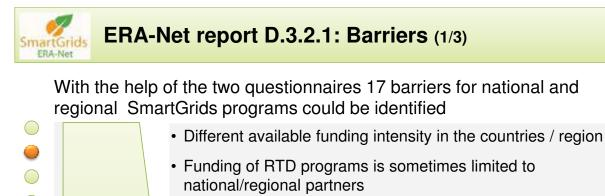


ERA-Net report D.3.2.1

The report should give an overview of the complementarities, gaps and strategic opportunities

Objectives task 3.2	Approach
 Identifying complementarities gaps strategic opportunities for national and regional SmartGrids RTD programmes 	1 Innobasque's questionnaire
	 2 Bacher Energy's additional questionnaire 3 Draft version of the report
	4 Finalisation of this report within the next few days

En Bacher gie



Financing

EnBacher

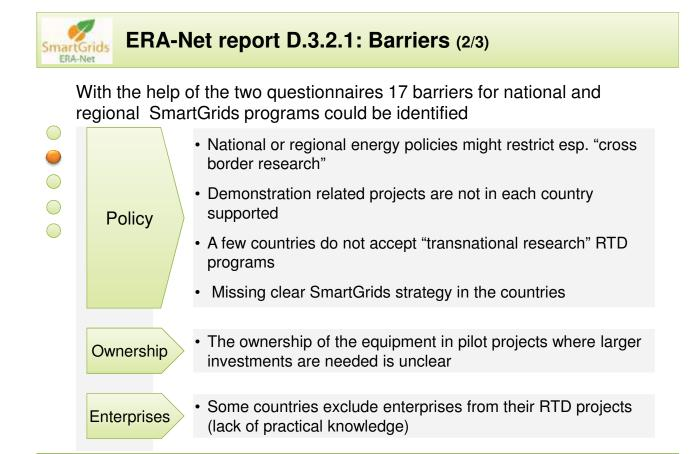
gie

Bacher

gie

- Some countries do not even have a separate RTD program for energy
- Only a minority of the ERA-Net countries have a separate program for Smart Grids
- In many countries RTD projects are not 100% financed by the government
- Modification in the amount of the SmartGrids R&D funding during the project compared to the accepted SmartGrids project proposal
- More than one governmental funding organization per country

7





With the help of the two questionnaires 17 barriers for national and regional SmartGrids programs could be identified

<u> </u>	Time	 Maximum duration of an R&D SmartGrids project might be a barrier for large/complex projects 	
	Documents	 The minimum requirements for transnational consortium agreements for an international pilot project are not defined Necessity to write in many ERA-net countries at least a part of the application form in the native language The variety of documents needed by non-national application in addition to the standard application forms 	
	En Bacher gie		9



En Bacher

gie

The main goal of this task is to identify of inter-European project research priorities in the ERA-Net member countries

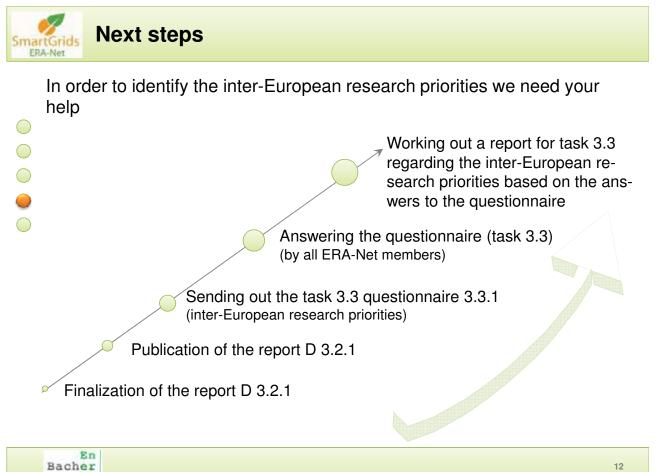
Objectives task 3.3	Approach
Identification of inter-European research priorities	 Identification of the main actual SmartGrids research areas in the ERA-Net member countries with the help of a questionnaire Analysis of the questionnaire by Bacher Energy Ltd and working out a report with the main findings



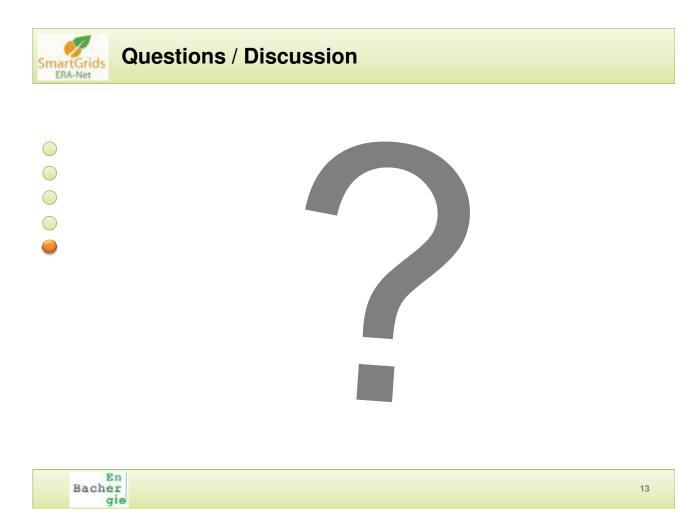
Questionnaire task 3.3.1

The questionnaire 3.3.1 consists of a technical, economical, legal and social part. In each part it is asked for the following information:

		Name of the institution doing SmartGrid research	
	Institution	 Email of the corresponding person of this institution 	
		 % SmartGrids projects 	
		 Title of the SmartGrid project of this institution 	
	Project 1	 Countries cooperating in this project 	
		 Short abstract of the SmartGrids project (4 lines) 	
		 Cross-border issues of the project (yes/no) 	
		 Distribution issues of the project (yes/no) 	
		 Transition issues of the project (yes/no) 	
	Project 2	 Title of the SmartGrid project of this institution 	
	TTOJECT Z	•	
	En Bacher gie		11
	gro		



gie

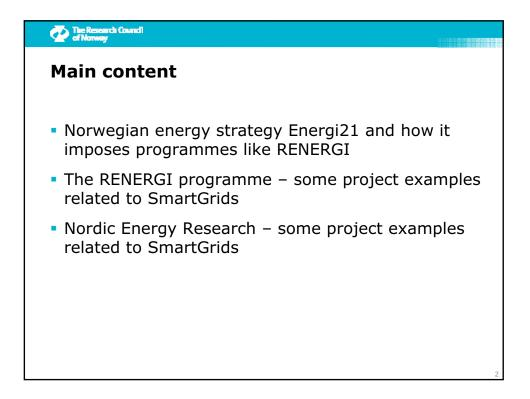


The Joint Energy Research Programme in Norway & the Nordic countries

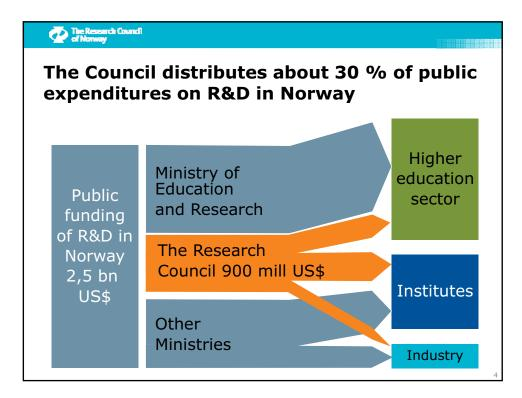
Frank Nilsen, Research Council of Norway

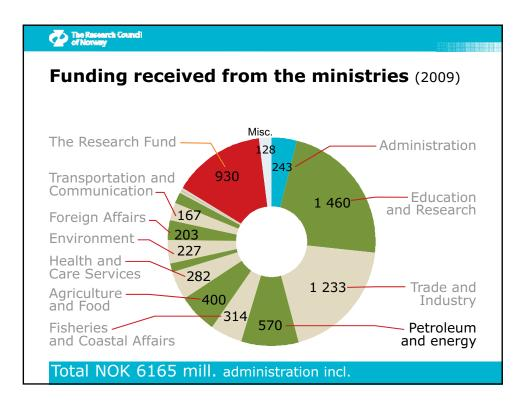










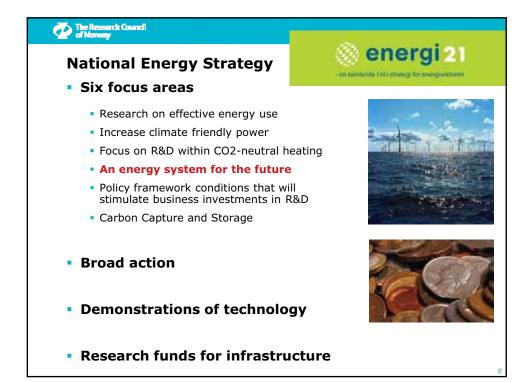


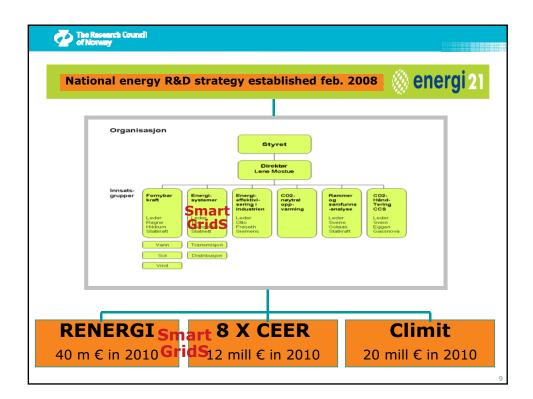
The Research Council of Norway				
Several funding schemes				
Centers of Excellence Centres for Research- based Innovation				
NEW!Centres for E	nvironmer	nt-friendly E	Energy Research	
National priorities Large-scale programmes				
Basic research programmes	Applied r progra		Innovation programmes	
Independent proje	ects	innovatio	User-directed on programmes	
		Tax de	duction scheme SkatteFUNN	

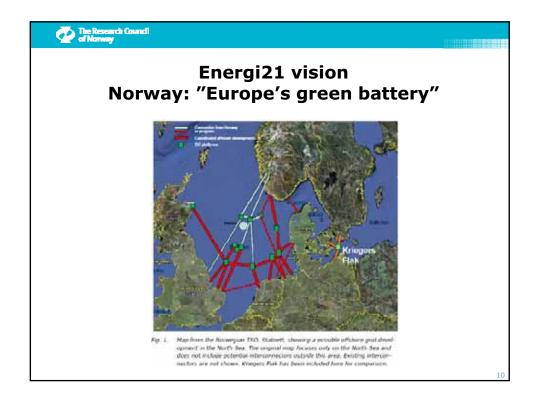
The Research Council of Norway

Instruments for petroleum and energy RD&D

- PETROMAKS Petroleum, basic research and innovation
- DEMO 2000 Petroleum, demonstration and piloting
- Climit CCS competence and innovation
- RENERGI Renewables and energy efficiency basic research and innovation
- Centers of excellence
- Centers of research based Innovation
- Centers of Environmentally Friendly Energy

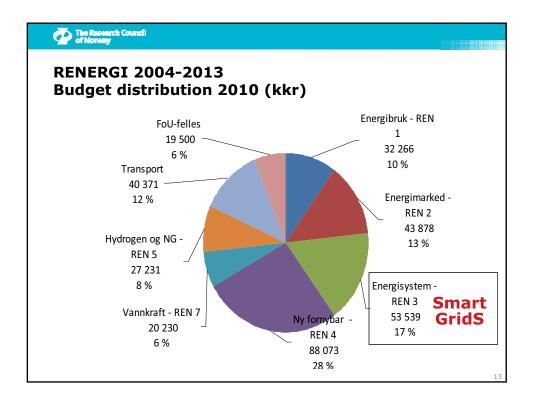


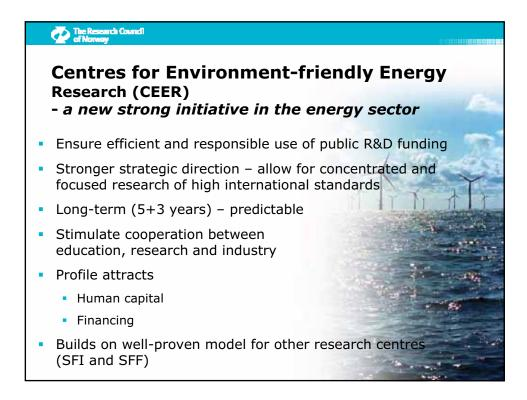




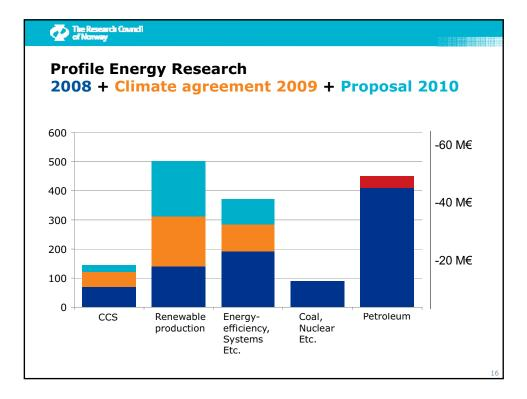


The Research Council of Norway
RENERGI, Clean Energy for the Future
RENERGI is one of the seven large-scale programmes
Duration: 2004-2013
 Budget 2010: 40 mill. Euro
Goals: RENERGI is to develop knowledge and solutions as the basis for
 environment-friendly, efficient and effective management of the country's energy resources, security of supply
and
 internationally competitive economic development related to the energy sector.
12











Wide Area Control Systems

- Dynamic stability and danger of oscillations is often a limiting factor regarding transmission capacity
- Time stamped (synchronised) measurements from sentral nodes within the transmission network opens for a new way of controlling the stability
- Potential of increasing the security of supply

Solution:

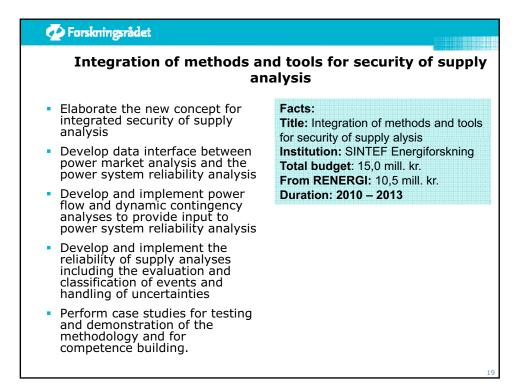
- HVDC og SVC plants can be controled based on the above measurements in a closed loop
- Freedom to choose measurements from the optimal nodes within the network


Facts:


Title: Wide Area Control Systems for control of FACTS/HVDC Institution: ABB Total budget: 6,1 mill. kr. From RENERGI: 1,75 mill. kr. Duration: 2008 – 2010

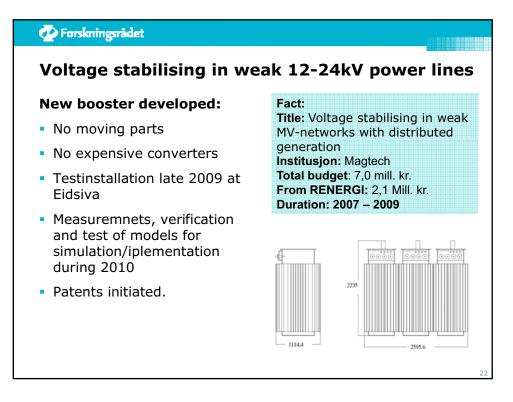


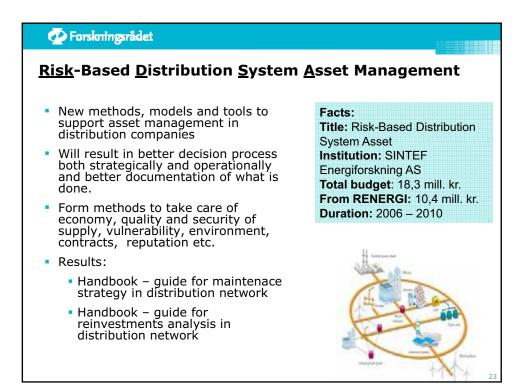
🕐 Forskningsrådet					
Balance Management					
 Motivation: Optimal utilisation of cross border balancing Reduction of balancing costs Utilisation of hydro power for balancing 	Facts: Title: Balance Management Institution: SINTEF Energiforskning Total budget: 12,5 mill. kr. From RENERGI: 4,6 mill. kr. Duration: 2007 – 2010				
 Increasing need for balancing power Participation from , Netherlands and Belgium (4 Ph.Ds - 2 NL + 2 NO) 	 Main focus: Mapping the different balance schemes in Nortern Europe Mapping of marginal costs of balancing using thermal production or demand side Alternative modells for exchange via HVDC connetions Design of future market place for balance power 				
	18				

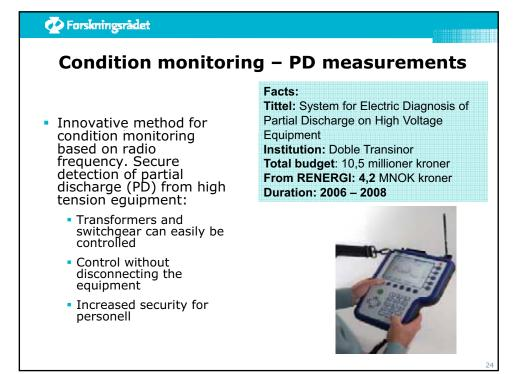














🐼 Forskningsrådet

Nordic Energy Research

To be investigated

 How will the wind turbine/wind farm be electrically modelled and designed to fulfill the demands from the grid operators?

from the grid operators? • How can wind turbines/wind farms participate in balancing control and provide other system control services?

• How to develop good models for adaptations and integration of large amount of wind energy into the electricity markets?

Objectives

The main objective is to develop models for studying the implications of operating the Nordic grid with a large amount of the electric power and energy coming from wind farms.

Facts:

- **Title:** Model Development for Power System Analysis with a substantial wind energy Capacity installed in the Nordic grid
- Institution: Chalmers
- Total budget: 11,1 mill. kr.
- From NER: 5,0 mill. kr.
- Duration: 2007-2010

Particiipants

ABB, Finland Statkraft, Norway Vattenfall, Sverige Svenska Kraftnat, Statnett and Energinet DK Vestas, Denmark Energynautics, Denmark Nelja Energia, Estonia

🕐 Forskningsrådet

Nordic Energy Research

Nordic Top-level Research Initiative: 450 mill kr. over 5 years

Grid aspects

 What grid investments will be necessary to cater for increased wind power including new

 techniques for monitoring and controlling of power consumption/production?

 Should wind parks be located in special areas due to grid considerations? Facts:

Title: The sub-programme "Integration of large-scale wind power" First call evaluation 30.04.10 Total budget: estimate 60 mill. kr. From NER: 30 mill. kr. Duration: 2010-2014

Duration: 2010-2014



🕐 Forskningsrådet

Nordic Energy Research

Main objectives

 build capacity and competence to further our understanding of energy market integration and policy interaction issues in the Nordic countries.

Sub-objectives:

 produce high-level empirical and fundamental research on specific Nordic energy-market issues;

 educate PhD-students who specialise in energy-market research

 improve theoretical and empirical foundation for regulators ` and market-participants' decisions

 improve general understanding of energy-market issues.

Facts:

 Title: Nordic Energy, Environmental Constraints and Integration (NEECI)
 Institution: Statistics Norway
 Total budget: 10,4
 From NER: 8,0 mill. kr.
 Duration: 2007-2010

Participants

Stockholm School of Economics, Sweden Copenhagen University, Denmark University of Reykjavik, Island Helsinki School of Economics, Finland

🕐 Forskningsrådet

Nordic Energy Research

Main objectives of Nordic AMR Forum:

Contribution to harmonisation of the technical rules and regulations related to implementation and operation of AMR systems
Development of a common strategy, related to use of data formats (protocols) for transfer of

metered data • Sharing experience among Distribution System Operators, related to implementation and operation of AMR systems • Work on functional requirements

for AMR systems (as well as minimum requirements) in order to fulfill the future needs of metering and Demand Response.

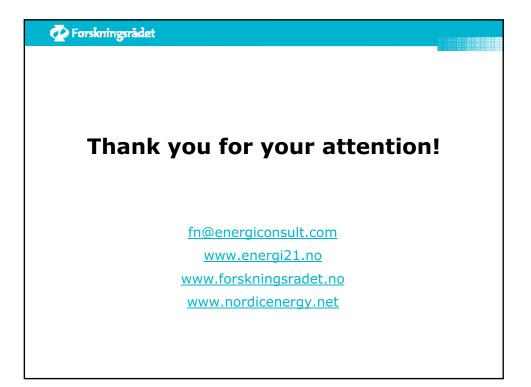
Facts:

Title: Initiation of Nordic AMR Forum
Institution: SINTEF Energy Research
Total budget: 2,7 mill. kr.
From NER: 1,4 mill. kr.
Duration: 2007-2008

Participants

Energi Norge, Norway VTT, Finland Energy Industries, Finland Elforsk AB, Sweden Svensk Energi, Sweden Danish Energy Association, Denmark Forum of Nordic Regulators

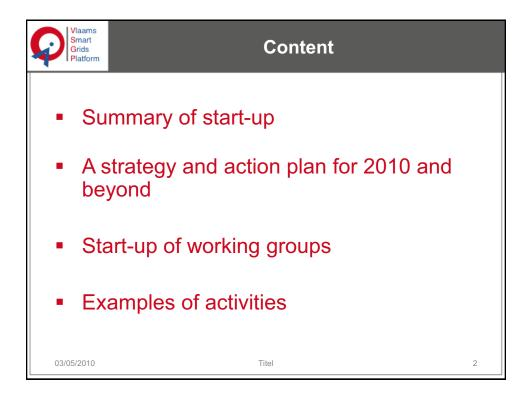




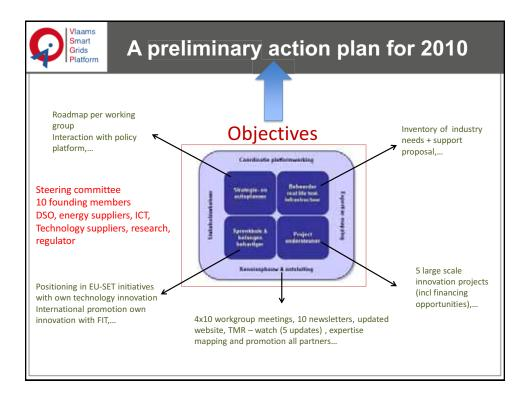
Mission, strategy and approach of the Flemish Smart Grid Platform Guy Vekemans, VITO, Belgium

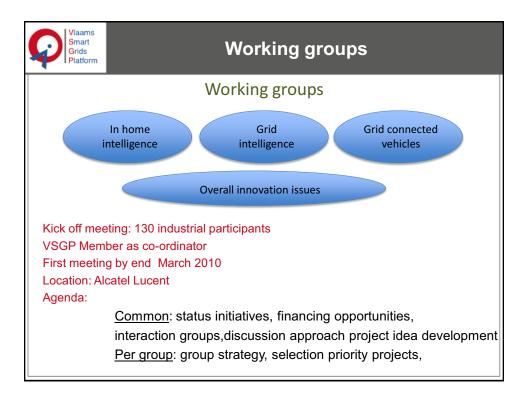


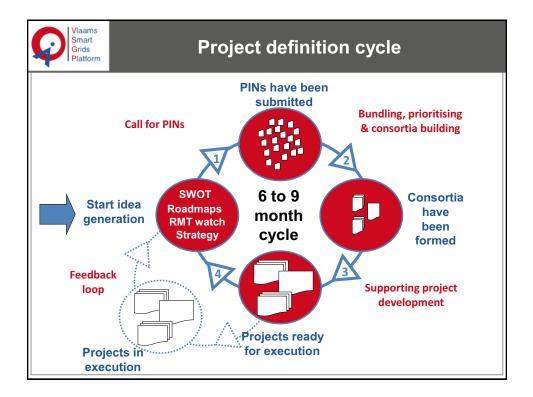




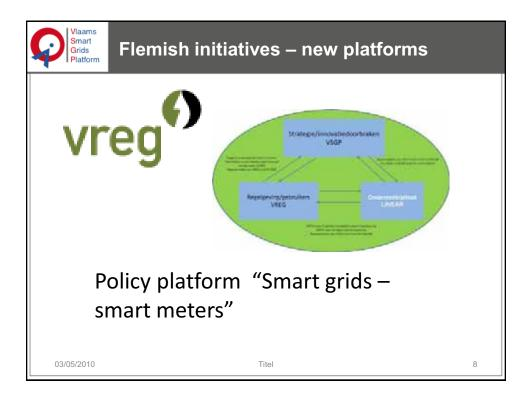


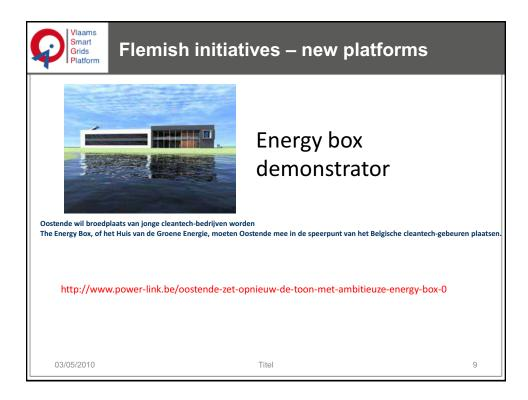


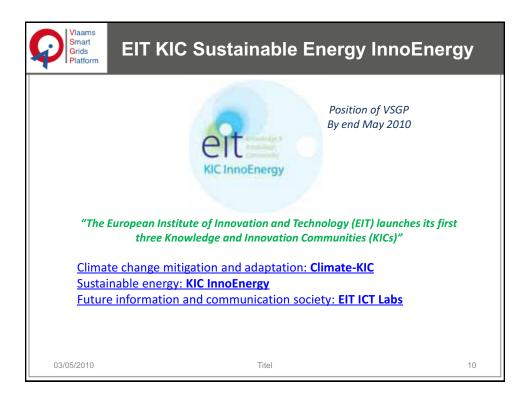


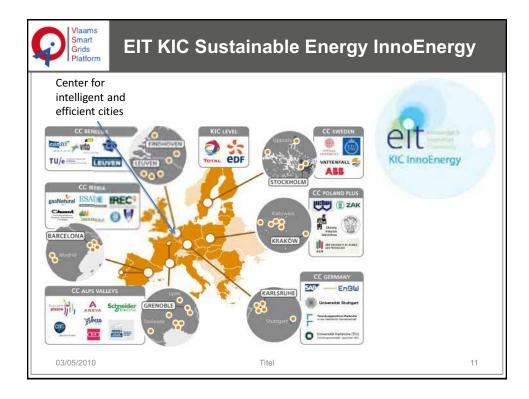




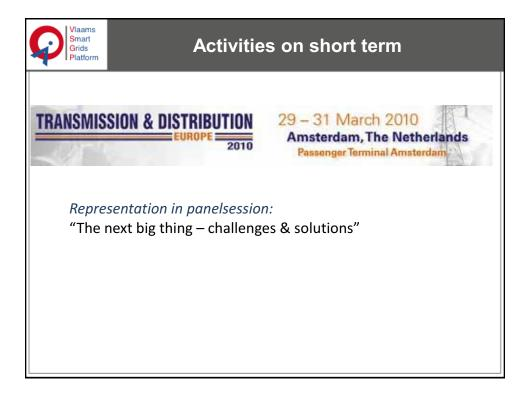






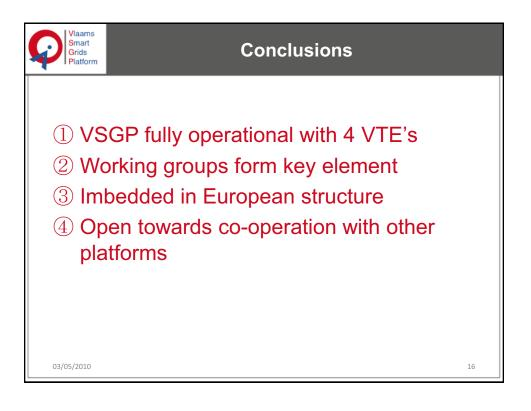













Smart Grid pioneer regions in Austria & research cooperation Smart Grids D-A-CH

Michael Hübner, Federal Ministry of Transport, Innovation & Technology, Austria





Bundesministerium für Verkehr, Innovation und Technologie

Smart Grid Pioneer Regions in Austria

Research Cooperation Smart Grids D-A-CH

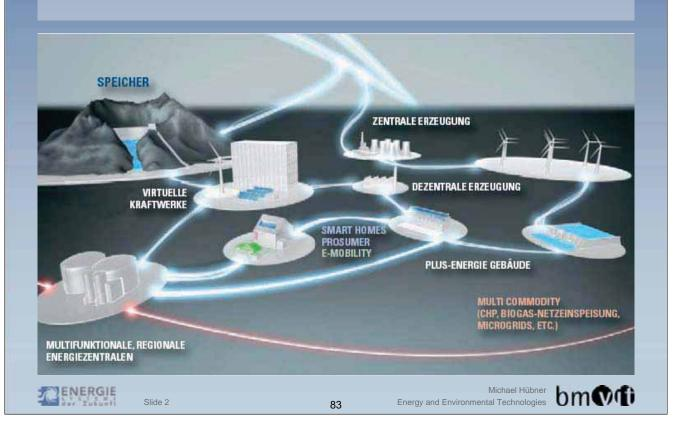
ERA-Net Workshop

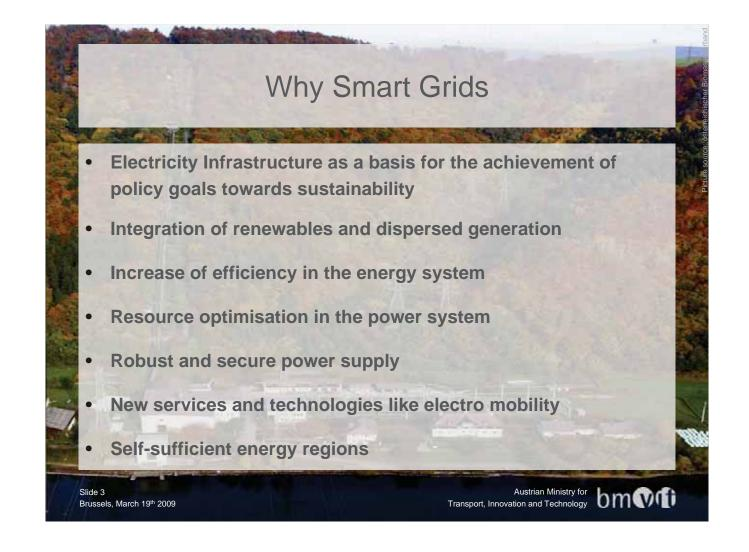
Amsterdam, March 30th 2010

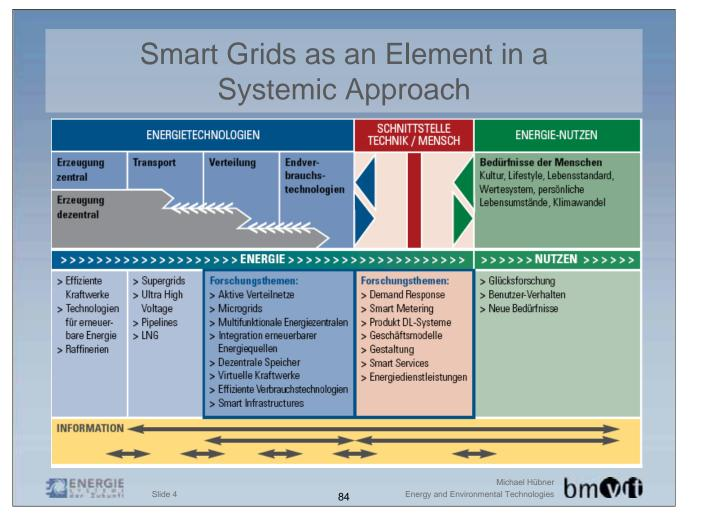
Michael Hübner

Strategy and Program Management Energy and Environmental Technologies Federal Ministry for Transport, Innovation and Technology

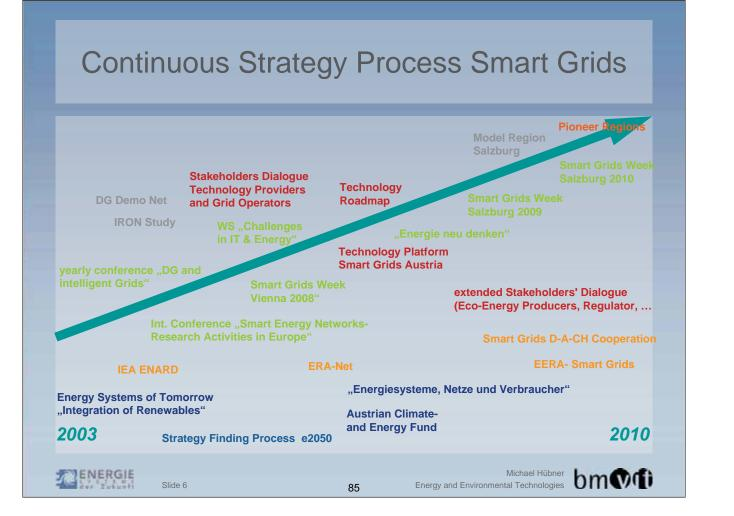












Technology Platform and Roadmap

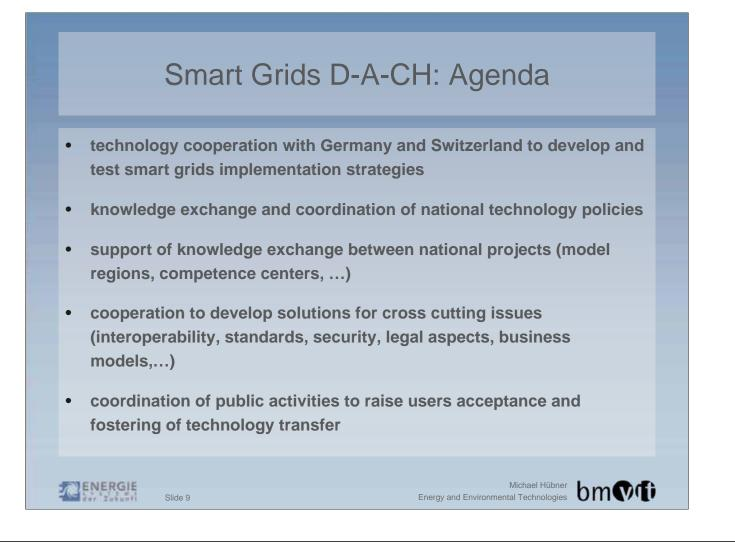


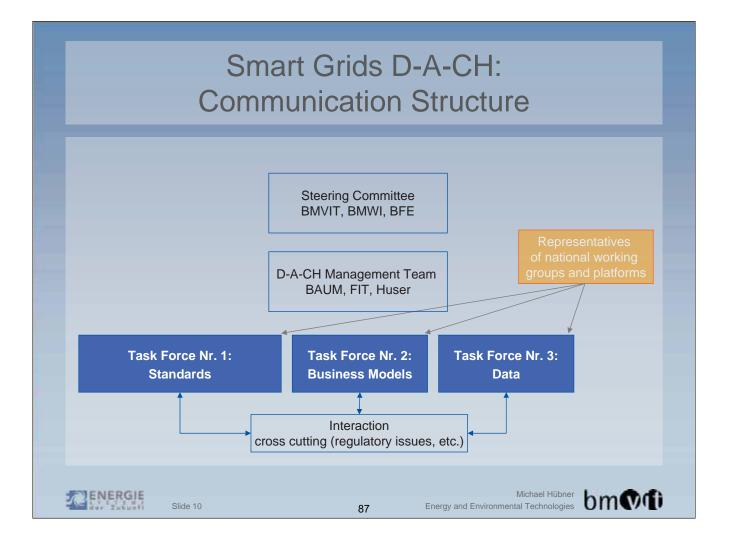
Smart Grids Week 2010 "Austrian Smart Grids Pioneers in Dialogue"

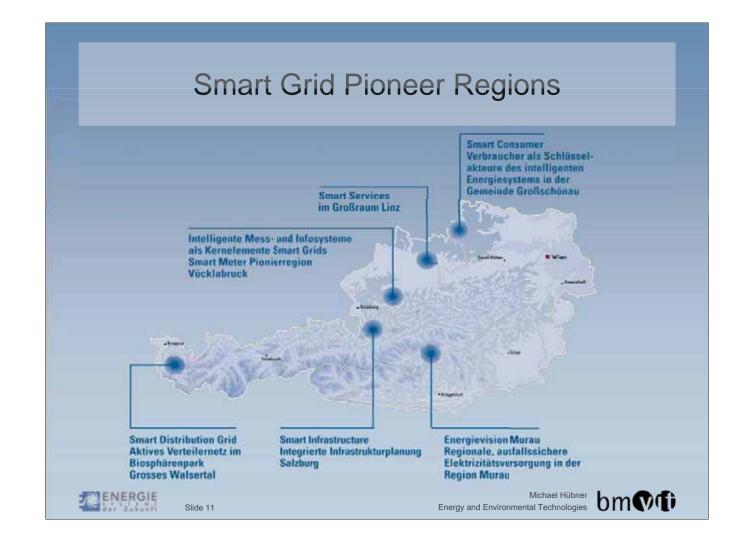
- Presentation of the Austrian Pioneer Regions
- Austrian activities in the European context of other national and EU Demo Projects
- First concrete steps towards implementation of the "Smart Grids D-A-CH" Technology Cooperation with Germany and Switzerland
- Project forum and actual calls for Proposals

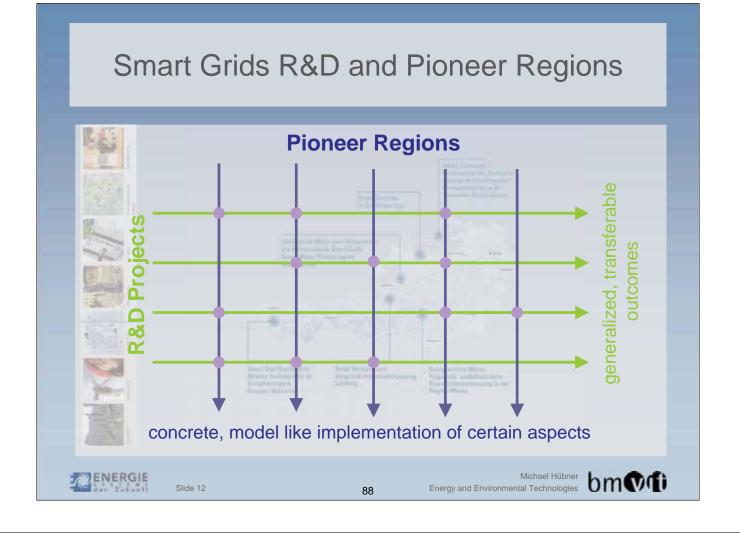
www.ENERGIESYSTEMEderZukunft.at/smartgridsweek



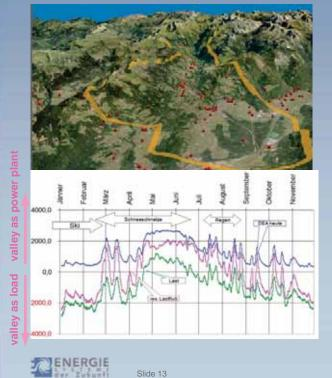








Smart Distribution Grid – Alpine Region "Großes Walsertal"




- Scheduled small hydropower development (additional 10 MW would be possible)
- Boarder of capacity in the distribution grid already reached
- innovative voltage control

"Bites statt Bagger" - active **Distribution Grid more** economic solution than building new lines

Michael Hübner bmoti

Contact: VKW-Netz AG





- multi commodity approach
- horizontal integration over all energy carriers and components
- vertical integration energy policy / operation, extension and adaption planning / asset management
- Active distribution grid, consumer2grid, building2grid, virtual pp, smart heat networks, vehicle2grid

Contact: Salzburg Netz AG



ENERGIE Slide 14

89

Smart Microgrid – Energy Vision Murau



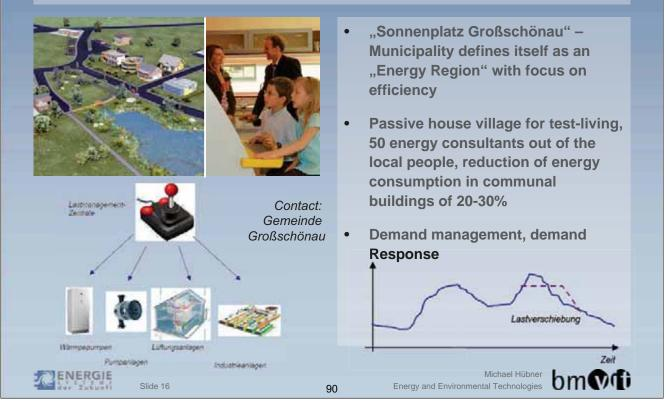


- Energy autonomy of the region intended; although investment in green power stations: if grid is down the region is without electrical power supply
- new partnership between local grid operator and "energy- region"
- new concepts for regional energy management
- keeping a life the supply for the most important appliances also in case of grid breakdown

Contact: Stadtwerke Murau

Michael Hübner bmoti

Smart Consumer – the Consumer as a key player in the municipality of Groß Schönau



Smart Services in the area of Linz




- Rollout of 250.000 Smart Meters (11.000 meters per year) ahead
- Basis: building up an intelligent communication-and Informationinfrastructure
- Building on that- multi commodity services – control of application, local measurement, transferor data
- E.g.: smart passenger- info system, smart meter based energy consulting, smart street lighting for communities

Contact: Linz AG

Michael Hübner bmot





- automatic metering and information system AMIS (automatic metering and information System)
- new information up to billing (price, load profiles) or quality management
- test region Vöcklabruck, 10.000 meters installed
- Rollout of 100.000 meters planned
- smart metering Laboratory
 Gmunden

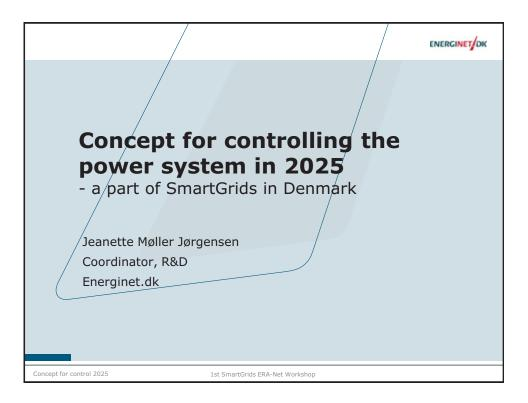
Contact: Energie AG

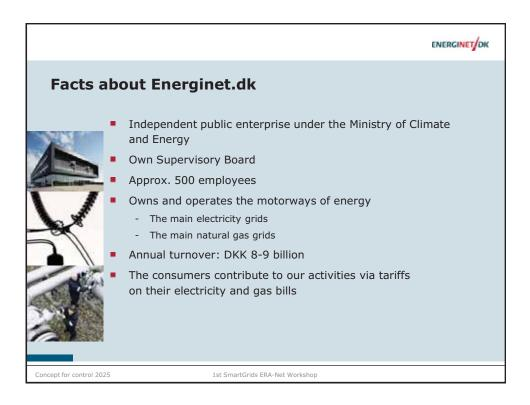



Concept for controlling the power system 2025


Jeanette Møller Jørgensen, Energinet.dk, Denmark

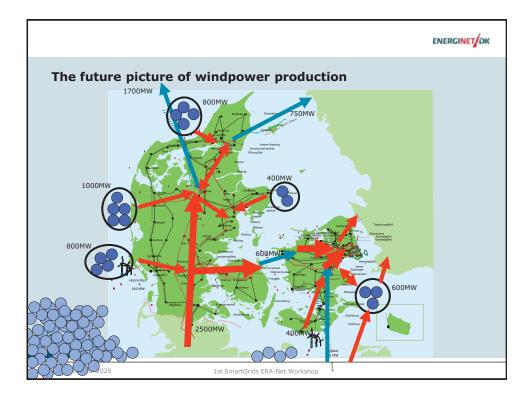






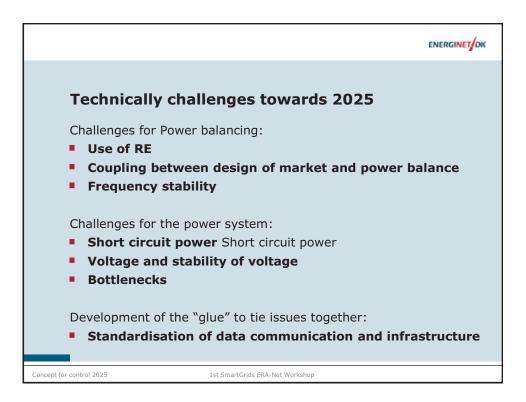


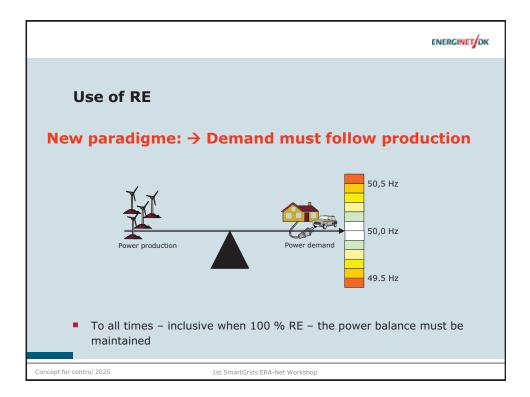


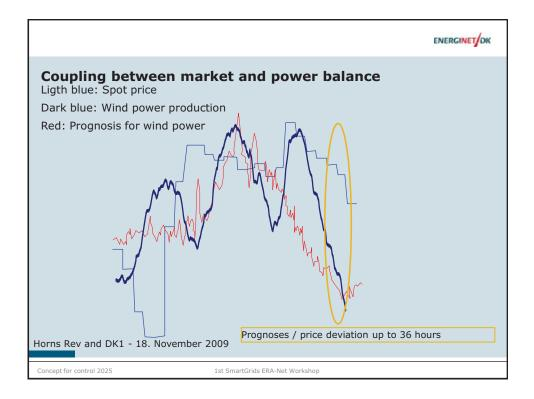


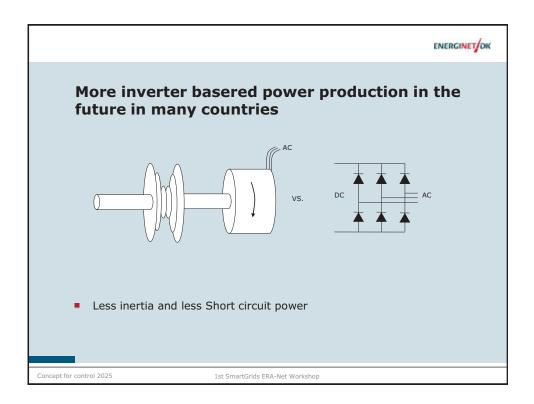
		ENERGINETOK
Power balance 20	08 1,000 / 950 MW	Central power plants Local plants Wind turbines
West:		680 / 740 MW
Peak load 1,400 – 3,700	MW Ver	- <u>**</u>
Central power plants 3,600) MW 🧏 🌺 🏄	•
Local CHP units 1,800	0 MW 4,200 MW	
Wind power 2,400	D MW 4,200 MW	
East:		1,300 / 1,700 MW
Peak load 900 – 2,700	MW	A SINGLAND
Central power plants 3,800	MW	
Local CHP units 650	MW - 1,400 MW	
Wind power 750	MW J 1/100 mm	1 200
Many annual hours, where RES	covers the entire demand 950 / 1,	500 MW 550 MW

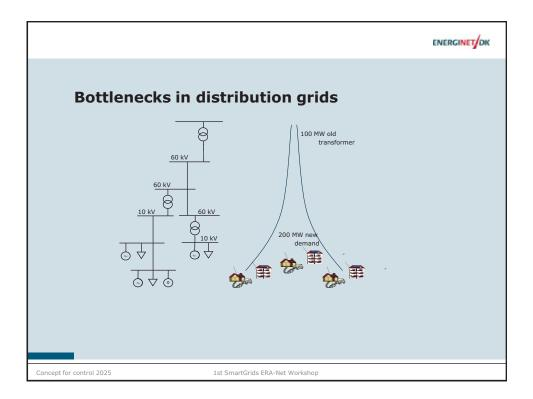
					EN	ERGINE	Di
Gener as of Januar		oacity per v	oltage leve	I			
as of Januar	y 2009	West	East				
oreign TSO							
	400 kV	Conv. 1,501 MW	Conv. 1,205 MW		West	East	
	-			Conv.	3 496	3 492	M٨
Q	400.450.114			CHP			M٧
Foreign TSO	132-150 kV	Conv. 1,995 MW		Wind	160	169	M٧
	-	Wind 160 MW	Wind 169 MW	Σ	3,656	3,661	M٧
Foreign TSO	50-60 kV	Conv. 141 MW	Conv. 290 MW				
8	-	CHP 540 MW	CHP 263 MW		West	East	
		Wind 18 MW	Wind 1 MW	Conv.	141	314	M٧
	10-30 kV		Conv. 24 MW	CHP	1,778	649	MW
		CHP 1,166 MW	CHP 320 MW	Wind	2,256	586	MW
8		Wind 1,686 MW	Wind 376 MW	Σ	4,175	1,449	MW
	Low voltage	CHP 72 MW	CHP 66 MW		1		
		Wind 552 MW	Wind 209 MW				

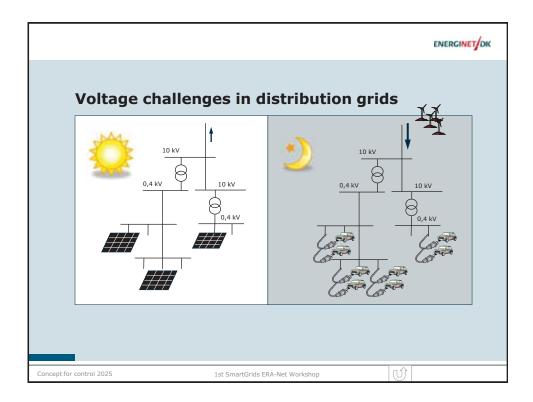


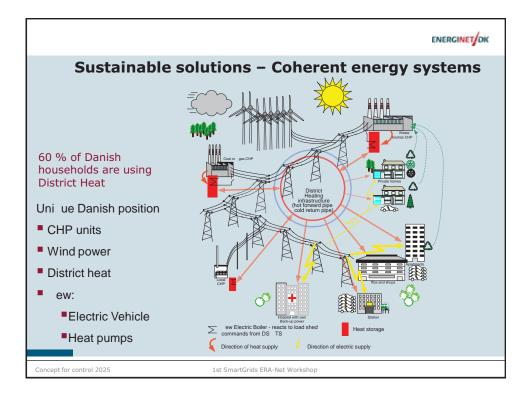


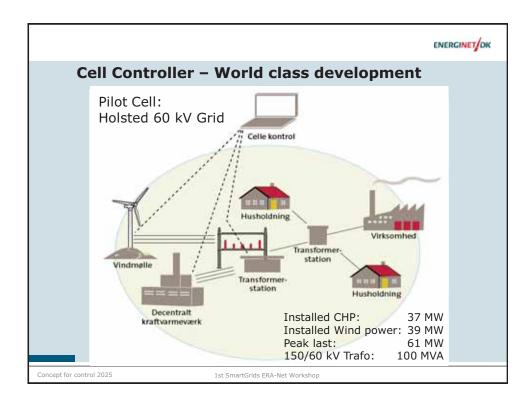


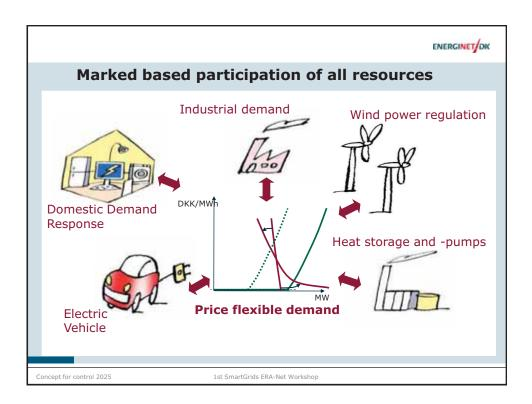


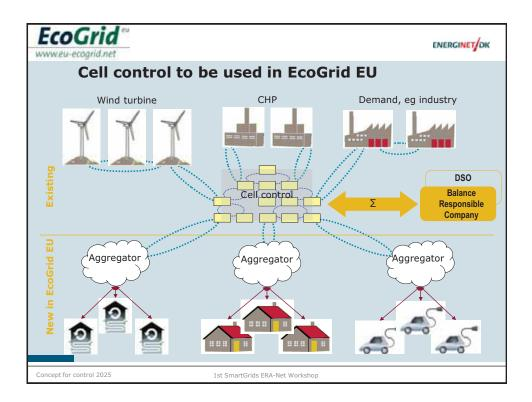


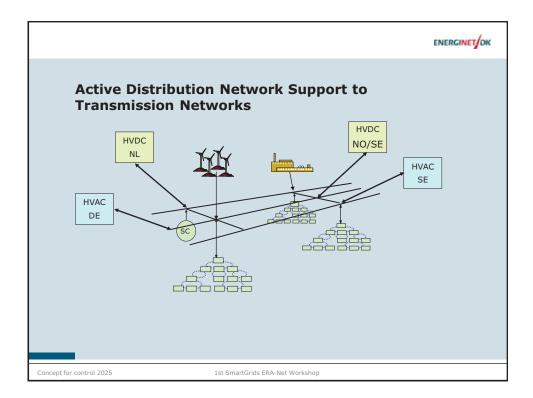


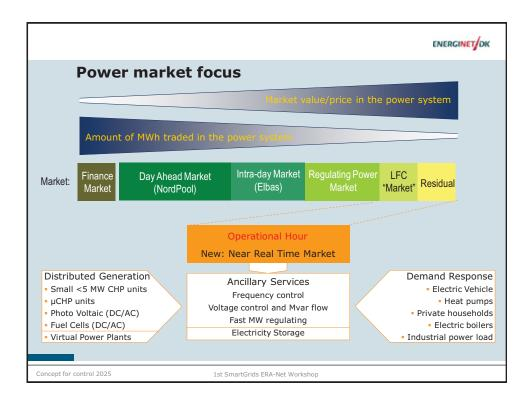


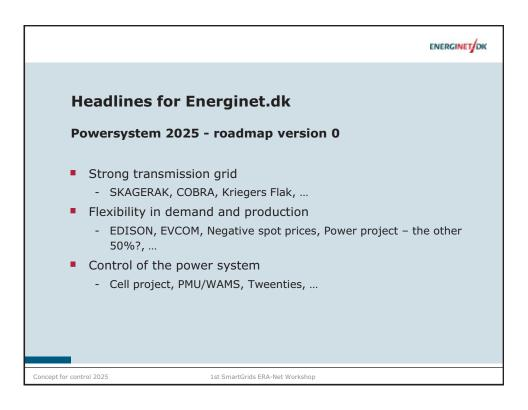


















Smart Grids in France: The French Road Map & the R&D Demonstrator Fund

Stéphane Biscaglia, ADEME, France





French roadmap for smart grids and electricity systems integrating renewable energy

sources

ADEME

First Smartgrids Era-Net workshop

30th March 2010





- ADEME is acting as the French Government's dedicated organization to disseminate the best technologies and practices designed to protect the environment and save energy
- ADEME aims to be the point of reference and privileged partner for all private companies and local authorities regarding environmental questions.
- > ADEME is the Government's dedicated organization to implement in the whole country the decisions of the « Grenelle de l'Environnement »





3 Objectives :

- Evaluate and validate the different technological options at the demonstration stage ;
- Identify new R&D priorities, through demonstration assessment;
- Foster the transfer of advanced R&D results to the R&D demonstrator stage and in fine to the market.

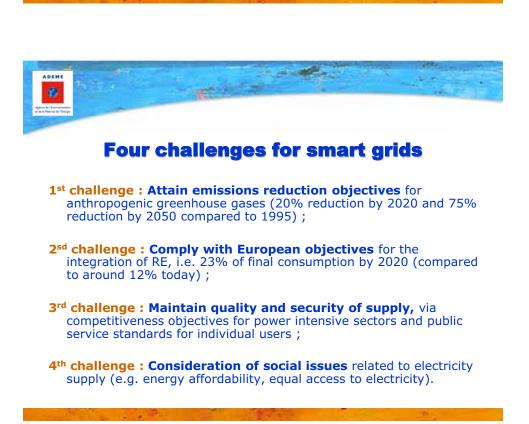
Focused on new energy technologies :

2sd generation biofuels, Low emission vehicles, Capture and storage of CO2, Smart Grids, Marine energies, Positive energy buildings, ...





- **1.** Establishment of the expert group (all stakeholders).
- 2. International benchmark on the thematic (R&D, Demo, regulation,...)
- **3. Identification of key drivers for the future evolutions**
- **4.** Building of contrasted visions in order to include all the most probable futures (time frames, 2020 and 2050).





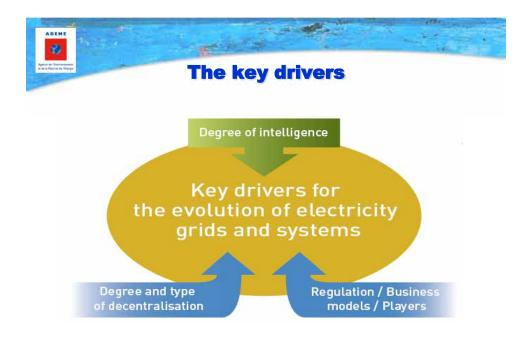
Time frame and geographic scope of roadmap

Time Frame : Up to 2020

- Relevant for describing the major components of an electricity system that significantly contributes to attain high quality supply and system security;
- Relevant for **contrasting representations** of future electricity networks and systems.

Geographic scope:

- The roadmap has **a national dimension**, with particular attention to island electricity systems ;
- Nevertheless this roadmap is also set in a European context (SET Plan, European technology platform).



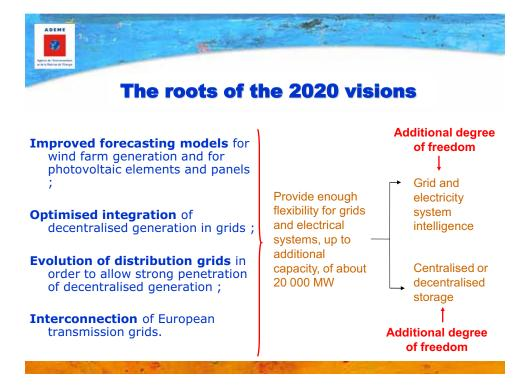


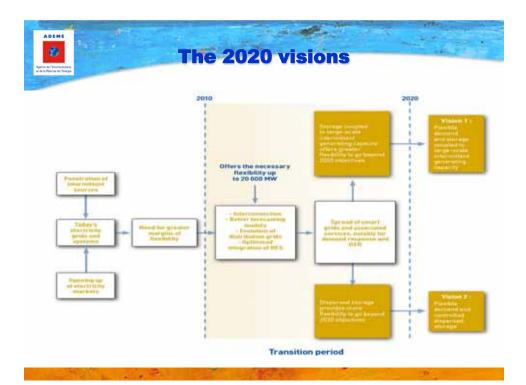
Regulation and business model

- The number of actors is greatly multiplied ;
- Each producer, consumer, service provider, storage site... is a network node;
- Each network node can act on the grid under widely defined protocols.
- The relationships between the different actors of the system are determined by a fully deregulated market.

An Enlightened Regulation

- The number of actors increases, but remains limited ;
- Their functions and intervention are controlled by a regulatory framework compatible with : the emergence of new operators, increasing network intelligence, a certain degree of decentralization, the development of grid services, notably for demand side management;
- The relationships between the different actors of the system are determined by a regulated market.







The roots of the 2050 visions

The visions for 2050 prolong the 2020 visions, on the assumption that, given the necessary time for deployment of technology into the networks and its linked long-term financial commitments, the technological options taken in 2020 will not be called into question for 2050 ;

The major shifts compared to the 2020 visions are tied to different regulatory regimes on the hand, and significant changes in grid environments on the other hand (for example, generalization of positive-energy buildings and plug-in hybrids and / or fully electric vehicles).





Bottlenecks

Nature of bottlenecks	Bottlenecks
Technological bottlenecks	Grid technologies: electrotechnical (energy conversion) equipment and systems
	Information systems applied to grids
	Centralised and decentralised storage technologies
	Security of smart grids and electricity systems.
Organisational/ regulatory bottlenecks	Tariff incentives for DSM and decentralised storage
	The role of different system actors and the emergence of new actors of significant size
	Regulatory frameworks governing the grid and actors in the electricity system
	Conception of new business models compatible with significant dissemination of DSM and DER
Socio-economic bottlenecks	Grid and electrical system environment (e.g. electric vehicles, positive-energy buildings)
	End-user behaviour (adoption + consumption behaviour)



Demonstrators needs : a smart grid

functions approach

<u>1st function</u> : Facilitate the insertion of distributed generation, notably using renewable resources ;

2sd function : Enable significant action to manage electricity
demand and intermittent production ;

<u>**3rd function</u>** : Anticipate changes in the grid environment (smart meters, positive-energy buildings, plug-in hybrid) ;</u>

<u>4th function</u> : Test **new business models** that contribute to structuring actors in intelligent electricity systems (e.g. aggregators).



Thank you for your attention

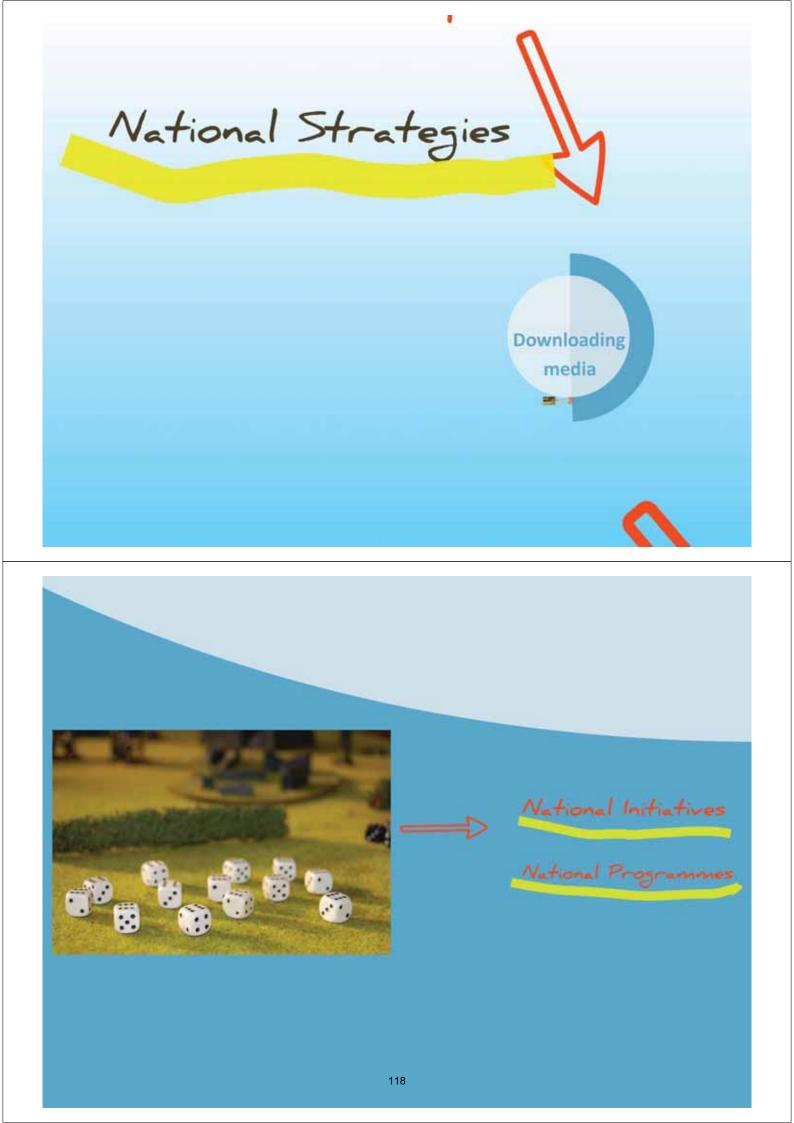
3. Smart Grid Country Pictures & Conclusions for Concrete ERA-Net Activities

PRESENTATIONS


Mind-map for group discussion, WP4 – Joint Activities Natalie Prüggler, UAS Technikum Wien, Austria





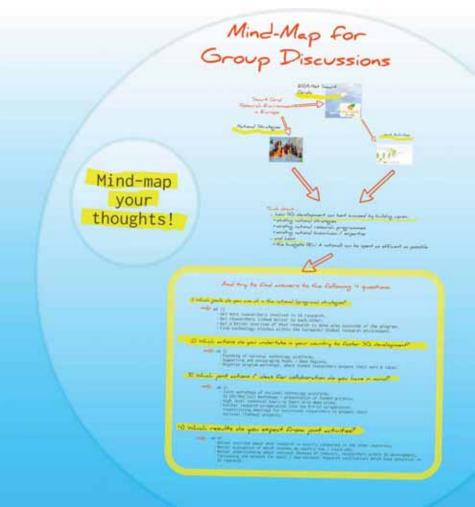







Think about how SG development can best succeed by building up-on: · existing national strategies · existing national research programmes · existing national know-how / expertise ... and how: · the budgets (EU & national) can be spent as efficient as possible find answers to the following 4 questions: د_ And try to find answers to the following 4 questions: 1) Which goals do you aim at in the national (program) strategies? → ad 1) Get more researchers involved in SG research;
 Get researchers linked better to each other; · Get a better overview of what research is done also outsinde of the program; · Find technology nieches within the European/ Global research environment; 2) Which actions do you undertake in your country to foster SG development? → ad 2) Founding of national technology platforms;
 Supporting and encouraging Model / Demo Regions;
 Organize program workshops, where funded researchers present their work & ideas; 3) Which joint actions / ideas for collaboration do you have in mind? -> ad 3) Joint workshops of national technology platforms;
 SG ERA-Net Call Workshops - presentation of funded projects;
 High level technical tours to Smart Grid demo sites; . Further research co-operation like the D-A-CH co-operation; . Incentivicing meetings for natinional researchers to present their national (funded) projects: 4) Which results do you expect from joint activities? -> ad 4) Better overview about what research is exactly conducted in the other countries;
 Better evaluation of which nieches my country has / could use;
 Better understanding about national chances of industry, researchers within SG development;
 Increasing the network for small / new national research institutions which have potential in 5G research; 121

Mind-map your thoughts!



Post-IT: A thought experiment, WP4 – Joint Activities

Natalie Prüggler, UAS Technikum Wien, Austria





1st SG ERA-Net Workshop 30.03.2010 - Amsterdam

Natalie Glück

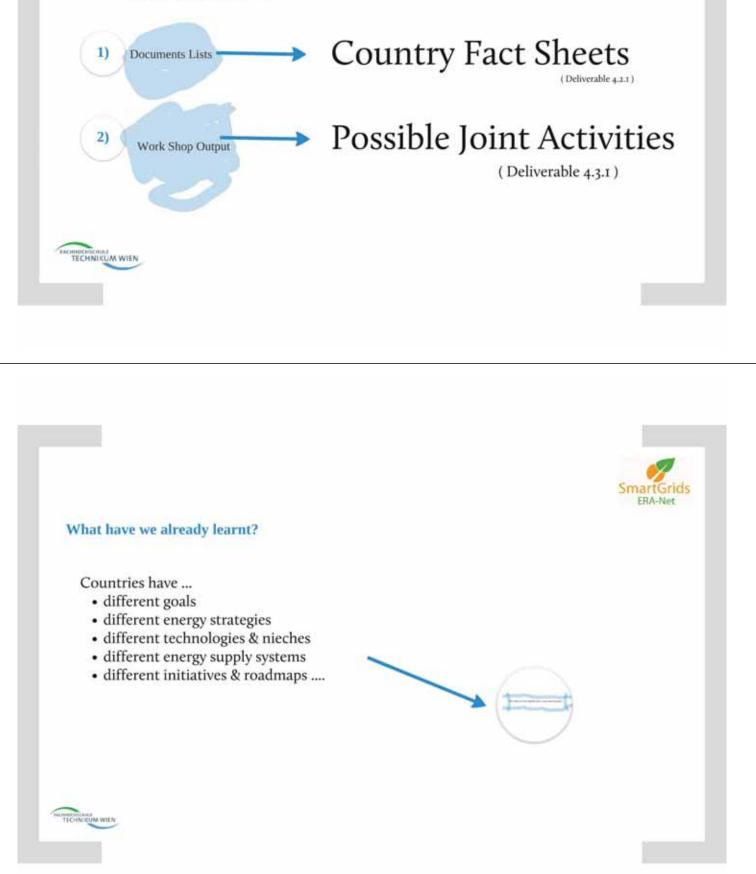


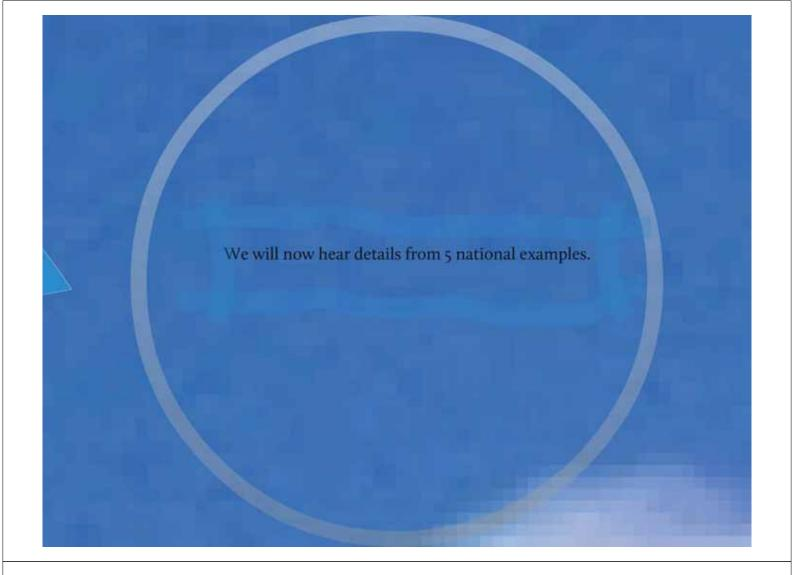


What will we do?




Create several delierables:







Let the information sink in, Try to intuitively find out the common interests!



GROUP AND PLENARY DISCUSSIONS

In this third part of the workshop the participants were encouraged to elaborate potential future Joint Activities having previous presentations and discussions in mind. Hereby, the participants were divided into three groups discussing potential Joint Activities within three different sub-categories, namely

- Technology Platforms
- Cities & Regions
- Joint Research Programs

The results are summarised in the following:



Technology Platforms

In some participating countries in the Smart Grids ERA-Net smart grids technology or industry platforms were founded, such as in Austria, Belgium, France and Slovenia. But as was realised during the workshop, each platform in each country has different goals and roadmaps. This was considered as an initial barrier for potential collaboration among those platforms.

Nevertheless, a collaboration e.g. in the form of regular meetings or joint workshops is realistic and can build a chance for the identification on the one hand of common priorities but on the other hand also to find niches and hence, a gate for efficient & effective smart grids development. As key issues for collaboration can be seen the identification of similarities between particular countries which then can be used as valuable inputs for the European Industry Initiative.

Cities & Regions

As important topics dealing with smart grids in cities and regions security of supply, low production and high consumption in cities as well as cross-border issues and islanding modes were mentioned.


High potential is seen to use the ERA-Net project to map the initiatives that are already taking place in the countries (e.g. smart cities & regions, local initiatives like smart grid model regions) and so evaluate the challenges of possible business cases linked to these initiatives.



Joint Research Programs

For cooperation on national levels it was proposed to include participants from all countries' ministries in one team. Another idea could be to encourage researcher exchange (post graduate and experienced) for particular smart grids topics.

The Baltic countries, which have a similar climate to the Scandinavian countries, would find it reasonable to encourage more cooperation especially between those states so that research and technology transfer can be increased.



Summarising, the task of finding future possible Joint Activities, careful reflection and follow-up activities has found to be the core task in an ERA-Net project. By undertaking Joint Activities, solutions inspired by ways of resolving challenges in different countries can be found.

The technology that is needed for future grid structures is common and many research challenges are common as well. Those indentified and elaborated commonly, indeed could lead to very important inputs to the European Grid Industry Initiative (EGII).